

Wednesday, 13 March 2024

SECTOR UPDATE

REITs - Singapore

4Q23 Round-up: The Quarter Of Hard Knocks

For the 21 S-REITs under our coverage, five were above expectations with eight below expectations. The hospitality sub-sector registered the strongest NPI growth, averaging 13% yoy. We saw positive rental reversions across retail, office and logistics properties. Maintain OVERWEIGHT. Focus on blue chip S-REITs with resilient balance sheets. BUY CLAS (Target: S\$1.45), FCT (Target: S\$2.73), FEHT (Target: S\$0.82), FLT (Target: S\$1.65) and LREIT (Target: S\$0.93).

WHAT'S NEW

- Retail: Steeper recovery from downtown malls. Most downtown malls achieved positive double-digit rental reversion, such as Suntec City Mall (4Q23: +25.7%) and MPACT's VivoCity (3QFY24: +14.2%), due to recovery in tourism and back-to-office momentum. CICT's retail leases saw pick-up in positive rental reversions by 1.2ppt qoq to 12.3% in 4Q23 (downtown: 11.1%, suburban: 13.0%). LREIT also experienced strong positive rental reversion of 15.7% in 2QFY24 (313@Somerset: >20%, Jem: 10%). Unfortunately, occupancy at Suntec City Mall eased 3.1ppt qoq to 95.6% in 4Q23 due to the closure of Pure Fitness and Pure Yoga on 8 Oct 23.
- Office: Continued resiliency. KREIT achieved positive rental reversion of 11.3% in 4Q23 (3Q23: 10.7%). In Sydney, KREIT's 8 Chifley Square achieved full occupancy. CICT achieved positive rent reversions of 9.1% for its office properties in 4Q23 (3Q23: 7.2%). SUN's Singapore office portfolio achieved positive rental reversion of 13.1% in 4Q23 (3Q23: +14%) and Suntec City Office is fully occupied. According to CBRE, vacancy rate for Grade A offices within core CBD has tightened by 0.7ppt yoy to 3.5% in 4Q23. The completion of IOI Central Boulevard Towers with 1,258,000sf of office space in 1Q24 will ease the supply constraint for Grade A offices within core CBD.
- Hospitality: Strongest recovery despite pullback. Leisure demand was affected by a resurgence of COVID-19 cases during November and December. RevPAR growth from CDREIT and FEHT moderated to 3.5% and 19.9% yoy respectively for assets in Singapore in 2H23. CLAS reported 4% yoy growth in RevPAR globally. CLAS' gross profit grew 12% yoy, while CDREIT and FEHT saw NPI growth of 4% and 25% yoy respectively. In Singapore, the average length of stay increased 0.4 days to 3.8 days in 2023, which is 12% above prepandemic levels. Outlook is positive due to strong line-up of concerts at National Stadium and positive impact from the mutual 30-day visa exemption between Singapore and China that commences in Feb 24.

OVERWEIGHT

(Maintained)

SEGMENTAL RATING

S-REITs	OVERWEIGHT
Healthcare REITs	OVERWEIGHT
Hospitality REITs	OVERWEIGHT
Industrial REITs	OVERWEIGHT
Office REITs	OVERWEIGHT
Retail REITs	OVERWEIGHT

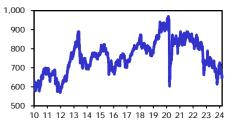
Source: UOB Kay Hian

TOP S-REIT PICKS

Company	Rec	Share Price (S\$)	Target Price (S\$)
CLAS	BUY	0.905	1.45
FCT	BUY	2.20	2.73
FEHT	BUY	0.605	0.82
FLT	BUY	1.05	1.65
LREIT	BUY	0.575	0.93

Source: UOB Kay Hian

FTSE ST ALL-SHARE REITS INDEX (FSTREI)



Source: UOB Kay Hian

ANALYST(S)

Jonathan Koh, CFA, MSc Econ +65 6590 6620

jonathankoh@uobkayhian.com

TOP-20 S-REITS RANKED BY MARKET CAPITALISATION - VITAL STATISTICS

				Price	Target	Mkt Cap		J (¢)		d (%)		read* (%)	Interest	Aggregate	WALE
Name	Ticker	Rec	Curncy	12 Mar 24	Price	(US\$m)	Curr	Fwd	Curr	Fwd	Curr	Fwd	Coverage (x)	Leverage (%)	(years)
CapLand Int Comm Trust	CICT SP	BUY	S\$	1.95	2.34	9,778	10.7	10.9	5.5	5.6	2.5	2.6	3.1	38.9	3.4
CapLand Ascendas	CLAR SP	BUY	S\$	2.72	3.62	8,982	15.2	15.7	5.6	5.8	2.6	2.8	3.9	37.9	3.9
Mapletree Log	MLT SP	BUY	S\$	1.46	1.98	5,474	8.9	8.2	6.1	5.6	3.1	2.6	3.7	38.8	2.9
Mapletree Pan Asia	MPACT SP	BUY	S\$	1.32	1.86	5,212	8.9	8.8	6.7	6.6	3.8	3.7	3.0	40.8	2.5
Mapletree Ind	MINT SP	BUY	S\$	2.29	2.98	4,878	13.2	13.7	5.8	6.0	2.8	3.0	4.7	38.6	4.4
Frasers Centrepoint	FCT SP	BUY	S\$	2.20	2.73	2,985	11.7	12.0	5.3	5.5	2.3	2.5	3.4	37.2	2.0
Frasers L&C Trust	FLT SP	BUY	S\$	1.05	1.65	2,960	7.2	7.3	6.9	7.0	3.9	4.0	6.2	30.7	5.1
CapLand Ascott	CLAS SP	BUY	S\$	0.905	1.45	2,568	5.6	6.1	6.2	6.8	3.2	3.8	4.0	37.9	n.a.
Keppel REIT	KREIT SP	BUY	S\$	0.86	1.24	2,460	6.2	6.1	7.2	7.1	4.3	4.1	3.4	38.9	5.5
Suntec REIT	SUN SP	HOLD	S\$	1.08	1.28	2,362	6.6	6.9	6.2	6.3	3.2	3.4	2.0	42.3	2.7
Keppel DC REIT	KDCREIT SP	BUY	S\$	1.70	2.10	2,201	8.9	9.4	5.3	5.5	2.3	2.5	4.7	37.4	7.6
ESR-LOGOS REIT	EREIT SP	NR	S\$	0.305	n.a.	1,763	2.6	2.7	8.5	8.9	5.6	5.9	2.5	35.7	3.4
PARAGON REIT	PGNREIT SP	NR	S\$	0.815	n.a.	1,741	4.6	4.4	5.6	5.4	2.7	2.4	3.5	30.0	3.0
PLife REIT	PREIT SP	BUY	S\$	3.51	5.07	1,596	14.3	14.6	4.1	4.2	1.1	1.2	11.3	35.6	16.3
OUE REIT	OUEREIT SP	NR	S\$	0.265	n.a.	1,094	2.1	2.2	7.9	8.3	5.0	5.3	2.4	38.2	2.4
Lendlease REIT	LREIT SP	BUY	S\$	0.575	0.93	1,002	4.4	4.7	7.7	8.2	4.7	5.3	3.8	40.5	4.9
CapLand China Trust	CLCT SP	NR	S\$	0.725	n.a.	920	6.8	7.0	9.4	9.7	6.4	6.7	3.3	42.4	1.9
Far East HTrust	FEHT SP	BUY	S\$	0.605	0.82	912	4.1	3.9	6.8	6.4	3.8	3.5	3.5	31.3	n.a.
CDL HTrust	CDREIT SP	BUY	S\$	0.97	1.48	909	6.4	6.5	6.6	6.7	3.7	3.8	2.7	36.7	n.a.
Starhill Global	SGREIT SP	NR	S\$	0.485	n.a.	823	3.9	4.1	8.0	8.5	5.1	5.5	3.2	36.8	8.3

^{*} Yield spread above 10-year government bond yield

Source: Bloomberg, UOB Kay Hian



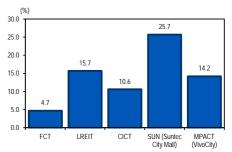
Wednesday, 13 March 2024

- Logistics: Affected by slowdown in China. CLAR's logistics properties registered exceptionally strong rental reversion at 53.6% in Singapore and 9.1% in Australia due to tight supply and adoption of just-in-case supply chain management. Similarly, FLT saw positive rental reversion in Australia (Victoria: +75.8%, Queensland: +21.7%) and Germany (+10.8%) in 1QFY24. MLT achieved positive rental reversion of +6.2% excluding China in 3QFY24 (including China: +3.8%). Management cautioned that weakness for China could persist for the next 6-12 months.
- Data centre: Overcoming short-term headwinds. KDCREIT made provisions for the uncollected income from Guangdong data centres DC1, DC2 and DC3 of S\$10.5m, equivalent to 5.5 months of rental income. DCREIT completed the private placement of 192m new units at US\$0.625 each in Feb 24 to finance the acquisition of an additional 4.9% interest in the data centre in Frankfurt and 10% interest in the data centre in Osaka.

ACTION

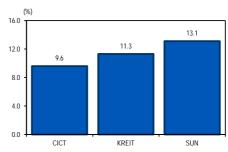
- The quarter of hard knocks. For the 21 S-REITs under our coverage (results: 19, business and operational updates: 2), five S-REITs performed above our expectations, while eight were in line and eight below expectations. We saw a strong recovery for the hospitality subsector and resiliency from the retail, office and logistics sub-sectors.
- "Not far" from gaining confidence to cut interest rates. Fed Chairman Jerome Powell said that interest rates are likely at the peak of the current tightening cycle during testimony at Congress' Committee on Financial Services on 6 Mar 24. Inflation has eased substantially. The Fed is "not far" from gaining greater confidence that inflation is returning to the FOMC's long-run goal of 2%. Interest rates are currently in restrictive territory and it will be appropriate to cut interest rates later this year.
- Maintain OVERWEIGHT. S-REITs is a resilient sector that could weather geopolitical uncertainties and potential slowdown in economic growth. Our top picks are hospitality and retail plays, which benefit from continued recovery in visitor arrivals and resilient domestic consumer spending. BUY CLAS (Target: S\$1.45), FCT (Target: S\$2.73), FEHT (Target: S\$0.82), FLT (Target: S\$1.65) and LREIT (Target: S\$0.93).

RENTAL REVERSION* - SINGAPORE RETAIL



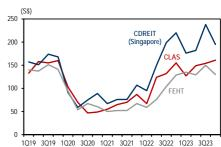
*Average of new lease versus average of preceding lease. Source: Respective S-REITs

RENTAL REVERSION* - SINGAPORE OFFICE



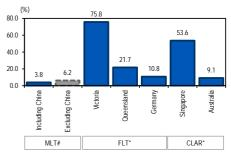
*Average of new lease versus average of preceding lease. Source: Respective S-REITs

REVPAR - HOSPITALITY



Source: Respective S-REITs

RENTAL REVERSION - LOGISTICS



#First year of new lease versus last year of preceding lease. *Average of new lease versus average of preceding lease. Source: Respective S-REITs

UOBKayHian

Regional Morning Notes

Wednesday, 13 March 2024

SUMMARY	OF FINANCIAL RE	SULIS – AI A	GLANCE

Name	Ticker	Rec	Curr	Price 11 Mar 24	Target Price	Period	NPI (\$m)	yoy % Chq	DI (\$m)	yoy % Chq	DPU (¢)	yoy % Chq	Payout Ratio (%)	Remarks
HEALTHCARE							. ,	<u> </u>	, ,	<u> </u>	(.,	<u> </u>	`,	
PLife REIT	PREIT SP	BUY	S\$	3.51	5.07	2H23	69.0	4.8	45.3	2.1	7.48	2.1	98.9	In Line
<u>HOSPITALITY</u>														
CapLand Ascott	CLAS SP	BUY	S\$	0.905	1.45	2H23	183.9*	11.7	140.8	24.4	3.80	14.1	100.0	Above
CDL HTrust	CDREIT SP	BUY	S\$	0.97	1.48	2H23	75.5	3.7	39.8	-10.7	3.19	-11.1	118.2	Below
Far East HTrust	FEHT SP	BUY	S\$	0.605	0.82	2H23	49.8	24.8	43.5	26.3	2.17	25.4	110.7	In Line
INDUSTRIAL														
CapLand Ascendas	CLAR SP	BUY	S\$	2.72	3.62	2H23	514.3	4.6	326.9	-1.9	7.44	-6.1	100.0	Below
Digi Core REIT USD	DCREIT SP	BUY	US\$	0.595	0.79	2H23	27.9	-17.9	20.0	-7.1	1.78	-7.3	100.0	In Line
Keppel DC REIT	KDCREIT SP	BUY	S\$	1.70	2.10	2H23	117.6	-9.1	76.4	-18.5	4.33	-16.1	100.0	Below
Mapletree Ind Trust	MINT SP	BUY	S\$	2.29	2.98	3QFY24	129.9	8.0	95.2	3.1	3.36	-0.9	104.6	In Line
Mapletree Log Trust	MLT SP	BUY	S\$	1.46	1.98	3QFY24	159.5	1.5	112.2	4.8	2.25	1.2	106.7	Above
<u>OFFICE</u>														
Keppel REIT	KREIT SP	BUY	S\$	0.86	1.24	2H23	92.5	7.0	109.7	-0.6	2.90	-1.7	110.0	In Line
<u>RETAIL</u>														
Frasers Centrepoint	FCT SP	BUY	S\$	2.20	2.73	1QFY24	n.a.	n.a.	n.a.	n.a.	n.a.	n.a.	n.a.	In Line
Lendlease REIT	LREIT SP	BUY	S\$	0.575	0.93	1HFY24	93.4	22.2	49.3	-12.0	2.10	-14.5	100.0	Below
Sasseur REIT	SASSR SP	BUY	S\$	0.69	1.01	2H23	63.2#	7.8	36.3	-6.0	2.93	-6.8	92.1	In Line
<u>DIVERSIFIED</u>														
CapLand Int Comm Trust	CICT SP	BUY	S\$	1.95	2.34	2H23	563.6	4.0	362.5	2.1	5.45	1.7	98.1	Above
Frasers L&C Trust	FLT SP	BUY	S\$	1.05	1.65	1QFY24	n.a.	n.a.	n.a.	n.a.	n.a.	n.a.	n.a.	In Line
Mapletree Pan Asia	MPACT SP	BUY	S\$	1.32	1.86	3QFY24	182.4	1.7	115.3	-9.3	2.20	-9.1	100.0	Below
Suntec REIT	SUN SP	HOLD	S\$	1.08	1.28	2H23	159.8	-1.8	106.3	-9.4	3.66	-10.2	112.1	Below
<u>INTERNATIONAL (US)</u>														
KepPacOak REIT USD	KORE SP	BUY	US\$	0.136	0.35	2H23	42.2	2.3	26.1	-10.1	0.00	-100.0	0.0	Below
Manulife REIT USD	MUST SP	BUY	US\$	0.059	0.155	2H23	59.2	6.7	36.3	-13.3	0.00	-100.0	0.0	Above
Prime US REIT USD	PRIME SP	BUY	US\$	0.129	0.45	2H23	46.4	-1.5	28.6	-20.2	0.25	-91.7	10.4	Below
Utd Hampshire REIT USD	UHU SP	BUY	US\$	0.46	0.68	2H23	24.8	1.7	13.8	-18.2	2.14	-27.9	90.6	Above

Source: Bloomberg, UOB Kay Hian

NPI = net property income, DI = distributable income and DPU = distribution per unit.

PEER COMPARISON

				Price	Target	Mkt Cap		Yield (%)			Debt to	Debt to	P/NAV
Name	Ticker	Rec	Curr	11 Mar 24	Price	(US\$m)	Hist	Curr	Fwd 1Y	Fwd 2Y	Equity (%)	Assets (%)	(x)
<u>HEALTHCARE</u>													
First REIT	FIRT SP	NR	S\$	0.245	n.a.	383	10.1	10.2	11.0	11.4	73.2	38.4	0.81
PLife REIT	PREIT SP	BUY	S\$	3.51	5.07	1,596	4.2	4.1	4.2	5.0	58.4	35.4	1.50
HOSPITALITY													
CapLand Ascott	CLAS SP	BUY	S\$	0.905	1.45	2,568	7.3	6.2	6.8	6.9	70.0	37.9	0.78
CDL HTrust	CDREIT SP	BUY	S\$	0.97	1.48	909	5.9	6.6	6.7	6.7	61.6	36.7	0.65
Far East HTrust	FEHT SP	BUY	S\$	0.605	0.82	912	6.8	6.8	6.4	6.3	39.6	31.3	0.65
Frasers HTrust	FHT SP	NR	S\$	0.46	n.a.	666	5.3	5.9	6.1	7.2	54.9	34.5	0.69
INDUSTRIAL													
AIMS APAC REIT	AAREIT SP	NR	S\$	1.26	n.a.	768	7.9	7.7	7.8	7.9	63.0	32.2	0.94
CapLand Ascendas	CLAR SP	BUY	S\$	2.72	3.62	8,982	5.6	5.6	5.8	6.0	67.8	37.9	1.20
Digi Core REIT USD	DCREIT SP	BUY	US\$	0.595	0.79	781	6.2	5.2	5.5	5.5	70.7	33.5	0.86
EŠR-LOGOS REIT	EREIT SP	NR	S\$	0.305	n.a.	1,763	8.4	8.5	8.9	9.2	63.6	35.7	0.95
Keppel DC REIT	KDCREIT SP	BUY	S\$	1.70	2.10	2,201	5.5	5.3	5.5	5.5	64.0	37.4	1.27
Mapletree Ind Trust	MINT SP	BUY	S\$	2.29	2.98	4,878	5.9	5.8	6.0	6.2	59.7	38.6	1.24
Mapletree Log Trust	MLT SP	BUY	S\$	1.46	1.98	5,474	6.2	6.1	5.6	5.6	76.6	38.8	1.04
OFFICE													
Keppel REIT	KREIT SP	BUY	S\$	0.86	1.24	2,460	6.7	7.2	7.1	7.1	73.2	38.9	0.65
RETAIL													
Frasers CT	FCT SP	BUY	S\$	2.20	2.73	2,985	5.5	5.3	5.5	5.5	48.6	37.2	0.95
Lendlease REIT	LREIT SP	BUY	S\$	0.575	0.93	1,002	8.2	7.7	8.2	8.1	85.4	40.5	0.75
Sasseur REIT	SASSR SP	BUY	S\$	0.69	1.01	644	9.1	9.4	9.6	10.0	43.4	25.3	0.84
PARAGON REIT	PGNREIT SP	NR	S\$	0.815	n.a.	1,741	6.2	5.6	5.4	5.6	49.3	30.0	0.90
Starhill Global	SGREIT SP	NR	S\$	0.485	n.a.	823	7.8	8.0	8.5	8.5	64.2	36.8	0.67
DIVERSIFIED													
CapLand China Trust	CLCT SP	NR	S\$	0.725	n.a.	920	9.3	9.4	9.7	9.9	95.9	42.4	0.61
CapLand Int Comm Trust	CICT SP	BUY	S\$	1.95	2.34	9,778	5.5	5.5	5.6	5.7	66.9	38.9	0.91
Frasers L&C Trust	FLT SP	BUY	S\$	1.05	1.65	2.960	6.7	6.9	7.0	6.9	46.5	30.7	0.90
Mapletree Pan Asia	MPACT SP	BUY	S\$	1.32	1.86	5,212	7.3	6.7	6.6	6.7	75.2	40.8	0.76
OUE Comm REIT	OUECT SP	NR	S\$	0.265	n.a.	1,094	7.9	7.9	8.3	n.a.	70.1	38.2	0.44
Suntec REIT	SUN SP	HOLD	S\$	1.08	1.28	2,362	6.6	6.2	6.3	6.4	70.0	42.3	0.51
INTERNATIONAL (US/EUROF	PE)												
Cromwell REIT EUR	CERT SP	NR	€	1.34	n.a.	823	11.7	11.4	11.4	11.6	80.1	40.3	0.63
Elite Comm REIT GBP	ELITE SP	NR	£	0.235	n.a.	177	14.6	15.7	16.6	n.a.	93.3	43.7	0.55
IREIT Global	IREIT SP	NR	S\$	0.345	n.a.	349	7.9	8.8	8.0	8.4	68.5	37.7	0.58
KepPacOak REIT USD	KORE SP	BUY	US\$	0.136	0.35	142	18.4	0.0	0.0	31.6	83.2	43.2	0.20
Manulife REIT USD	MUST SP	BUY	US\$	0.059	0.155	105	0.0	0.0	0.0	47.3	151.2	58.3	0.18
Prime US REIT USD	PRIME SP	BUY	US\$	0.129	0.45	169	21.0	18.4	37.9	38.6	97.9	48.4	0.22
Utd Hampshire REIT USD	UHU SP	BUY	US\$	0.46	0.68	268	10.4	9.8	10.5	10.6	75.1	41.7	0.62
								-					

Source: Bloomberg, UOB Kay Hian



Wednesday, 13 March 2024

Disclosures/Disclaimers

This report is prepared by UOB Kay Hian Private Limited ("UOBKH"), which is a holder of a capital markets services licence and an exempt financial adviser in Singapore.

This report is provided for information only and is not an offer or a solicitation to deal in securities or to enter into any legal relations, nor an advice or a recommendation with respect to such securities.

This report is prepared for general circulation. It does not have regard to the specific investment objectives, financial situation and the particular needs of any recipient hereof. Advice should be sought from a financial adviser regarding the suitability of the investment product, taking into account the specific investment objectives, financial situation or particular needs of any person in receipt of the recommendation, before the person makes a commitment to purchase the investment product.

This report is confidential. This report may not be published, circulated, reproduced or distributed in whole or in part by any recipient of this report to any other person without the prior written consent of UOBKH. This report is not directed to or intended for distribution to or use by any person or any entity who is a citizen or resident of or located in any locality, state, country or any other jurisdiction as UOBKH may determine in its absolute discretion, where the distribution, publication, availability or use of this report would be contrary to applicable law or would subject UOBKH and its connected persons (as defined in the Financial Advisers Act, Chapter 110 of Singapore) to any registration, licensing or other requirements within such jurisdiction.

The information or views in the report ("Information") has been obtained or derived from sources believed by UOBKH to be reliable. However, UOBKH makes no representation as to the accuracy or completeness of such sources or the Information and UOBKH accepts no liability whatsoever for any loss or damage arising from the use of or reliance on the Information. UOBKH and its connected persons may have issued other reports expressing views different from the Information and all views expressed in all reports of UOBKH and its connected persons are subject to change without notice. UOBKH reserves the right to act upon or use the Information at any time, including before its publication herein.

Except as otherwise indicated below, (1) UOBKH, its connected persons and its officers, employees and representatives may, to the extent permitted by law, transact with, perform or provide broking, underwriting, corporate finance-related or other services for or solicit business from, the subject corporation(s) referred to in this report; (2) UOBKH, its connected persons and its officers, employees and representatives may also, to the extent permitted by law, transact with, perform or provide broking or other services for or solicit business from, other persons in respect of dealings in the securities referred to in this report or other investments related thereto; (3) the officers, employees and representatives of UOBKH may also serve on the board of directors or in trustee positions with the subject corporation(s) referred to in this report. (All of the foregoing is hereafter referred to as the "Subject Business"); and (4) UOBKH may otherwise have an interest (including a proprietary interest) in the subject corporation(s) referred to in this report.

As of the date of this report, no analyst responsible for any of the content in this report has any proprietary position or material interest in the securities of the corporation(s) which are referred to in the content they respectively author or are otherwise responsible for.

IMPORTANT DISCLOSURES FOR U.S. PERSONS

This research report was prepared by UOBKH, a company authorized, as noted above, to engage in securities activities in Singapore. UOBKH is not a registered broker-dealer in the United States and, therefore, is not subject to U.S. rules regarding the preparation of research reports and the independence of research analysts. This research report is provided for distribution by UOBKH (whether directly or through its US registered broker dealer affiliate named below) to "major U.S. institutional investors" in reliance on the exemption from registration provided by Rule 15a-6 of the U.S. Securities Exchange Act of 1934, as amended (the "Exchange Act"). All US persons that receive this document by way of distribution from or which they regard as being from UOBKH by their acceptance thereof represent and agree that they are a major institutional investor and understand the risks involved in executing transactions in securities.

Any U.S. recipient of this research report wishing to effect any transaction to buy or sell securities or related financial instruments based on the information provided in this research report should do so only through UOB Kay Hian (U.S.) Inc ("UOBKHUS"), a registered broker-dealer in the United States. Under no circumstances should any recipient of this research report effect any transaction to buy or sell securities or related financial instruments through UOBKH.

UOBKHUS accepts responsibility for the contents of this research report, subject to the terms set out below, to the extent that it is delivered to and intended to be received by a U.S. person other than a major U.S. institutional investor.

The analyst whose name appears in this research report is not registered or qualified as a research analyst with the Financial Industry Regulatory Authority ("FINRA") and may not be an associated person of UOBKHUS and, therefore, may not be subject to applicable restrictions under FINRA Rules on communications with a subject company, public appearances and trading securities held by a research analyst account.



Wednesday, 13 March 2024

Analyst Certification/Regulation AC

Each research analyst of UOBKH who produced this report hereby certifies that (1) the views expressed in this report accurately reflect his/her personal views about all of the subject corporation(s) and securities in this report; (2) the report was produced independently by him/her; (3) he/she does not carry out, whether for himself/herself or on behalf of UOBKH or any other person, any of the Subject Business involving any of the subject corporation(s) or securities referred to in this report; and (4) he/she has not received and will not receive any compensation that is directly or indirectly related or linked to the recommendations or views expressed in this report or to any sales, trading, dealing or corporate finance advisory services or transaction in respect of the securities in this report. However, the compensation received by each such research analyst is based upon various factors, including UOBKH's total revenues, a portion of which are generated from UOBKH's business of dealing in securities.

Reports are distributed in the respective countries by the respective entities and are subject to the additional restrictions listed in the following table.

ioliowing table	
General	This report is not intended for distribution, publication to or use by any person or entity who is a citizen or resident of or located in any country or jurisdiction where the distribution, publication or use of this report would be contrary to
	applicable law or regulation.
Hong Kong	This report is distributed in Hong Kong by UOB Kay Hian (Hong Kong) Limited ("UOBKHHK"), which is regulated by the
	Securities and Futures Commission of Hong Kong. Neither the analyst(s) preparing this report nor his associate, has
	trading and financial interest and relevant relationship specified under Para. 16.4 of Code of Conduct in the listed
	corporation covered in this report. UOBKHHK does not have financial interests and business relationship specified under
	Para. 16.5 of Code of Conduct with the listed corporation covered in this report. Where the report is distributed in Hong
	Kong and contains research analyses or reports from a foreign research house, please note:
	(i) recipients of the analyses or reports are to contact UOBKHHK (and not the relevant foreign research house) in Hong
	Kong in respect of any matters arising from, or in connection with, the analysis or report; and
	(ii) to the extent that the analyses or reports are delivered to and intended to be received by any person in Hong Kong
	who is not a professional investor, or institutional investor, UOBKHHK accepts legal responsibility for the contents of the
	analyses or reports only to the extent required by law.
Indonesia	This report is distributed in Indonesia by PT UOB Kay Hian Sekuritas, which is regulated by Financial Services Authority
	of Indonesia ("OJK"). Where the report is distributed in Indonesia and contains research analyses or reports from a
	foreign research house, please note recipients of the analyses or reports are to contact PT UOBKH (and not the relevant
	foreign research house) in Indonesia in respect of any matters arising from, or in connection with, the analysis or report.
Malaysia	Where the report is distributed in Malaysia and contains research analyses or reports from a foreign research house, the
	recipients of the analyses or reports are to contact UOBKHM (and not the relevant foreign research house) in Malaysia,
	at +603-21471988, in respect of any matters arising from, or in connection with, the analysis or report as UOBKHM is the
	registered person under CMSA to distribute any research analyses in Malaysia.
Singapore	This report is distributed in Singapore by UOB Kay Hian Private Limited ("UOBKH"), which is a holder of a capital
	markets services licence and an exempt financial adviser regulated by the Monetary Authority of Singapore. Where the
	report is distributed in Singapore and contains research analyses or reports from a foreign research house, please note:
	(i) recipients of the analyses or reports are to contact UOBKH (and not the relevant foreign research house) in Singapore
	in respect of any matters arising from, or in connection with, the analysis or report; and
	(ii) to the extent that the analyses or reports are delivered to and intended to be received by any person in Singapore
	who is not an accredited investor, expert investor or institutional investor, UOBKH accepts legal responsibility for the
T	contents of the analyses or reports only to the extent required by law.
Thailand	This report is distributed in Thailand by UOB Kay Hian Securities (Thailand) Public Company Limited, which is regulated
1.1-54	by the Securities and Exchange Commission of Thailand.
United	This report is being distributed in the UK by UOB Kay Hian (U.K.) Limited, which is an authorised person in the meaning
Kingdom	of the Financial Services and Markets Act and is regulated by The Financial Conduct Authority. Research distributed in
United	the UK is intended only for institutional clients.
States of	This report cannot be distributed into the U.S. or to any U.S. person or entity except in compliance with applicable U.S. laws and regulations. It is being distributed in the U.S. by UOB Kay Hian (US) Inc, which accepts responsibility for its
America	contents. Any U.S. person or entity receiving this report and wishing to effect transactions in any securities referred to in
('U.S.')	the report should contact UOB Kay Hian (US) Inc. directly.
(0.3.)	The report should contact OOB Ray Flan (OS) file. directly.

Copyright 2024, UOB Kay Hian Pte Ltd. All rights reserved.

http://research.uobkayhian.com

RCB Regn. No. 197000447W