#### Regional Morning Notes

#### COMPANY RESULTS

### Yinson (YNS MK)

9MFY24: In Line, FPSO Performance Can Sustainably Fund Transition Projects

9MFY24 core profit is in line, as the upside on FPSO profits (rate escalations) is able to offset some project hiccups in the non-O&G ventures, while keeping in check the spike in non-O&G opex. Fortunately, some of Yinson's non-O&G businesses have promising potential, even though none are major near-term earnings catalysts yet. Further delivering two more FPSOs (Atlanta and PDB) on time in 2024 will ease its balance sheet position. Retain BUY. Target price: RM3.75.

#### 9MFY24 RESULTS

Year to 31 Jan	3QFY24	qoq	уоу	9MFY24	уоу	Comments
(RMm)		% chg	% chg	(RMm)	% chg	
Revenue	2,813.0	(9.6)	61.9	8,944.0	105.0	
EBIT	592.0	(7.9)	40.0	1,736.0	56.0	3Q/ 9MFY24 EPCIC: RM165m/ RM553m
EBIT margin (%)	21.0%	0.4%	-2.8%	19.4%	-6.9%	3Q/ 9MFY24 FPSO: RM190m/ RM453m
Finance costs	(244.0)	20.8	51.6	(647.0)	59.8	Reflecting higher loan and interest rates
Associates	5.0	(37.5)	(225.0)	9.0	(169.2)	
Pre-tax profit	353.0	(21.4)	36.8	1,098.0	172.5	Qoq increase of RM36m
Reported profit	230.0	0.0	60.8	686.0	160.8	from Anna Nery and JAK
Core profit	224.0	48.3	44.5	489.5	53.9	We add back RM34m solar impairment

\*Note: We do not forecast EPCIC FL gains given the complex nature of forecasting construction progress Source: Yinson, UOB Kay Hian

#### RESULTS

- 9MFY24 core profit in line, at 78%/70% of our/consensus forecasts. 3QFY24 was a relatively "quiet" quarter as there were no major expiries/start up on projects. But, Yinson's non-EPCIC income saw qoq growth, contributed by: a) FPSO Anna Nery (+RM25m), and b) rate escalation for the operation & maintenance of the FPSO John Agyekum Kufuor (+RM11m). Yinson has again maintain its FPSO fleet's solid execution, and this offset the renewable RE segments, which recorded RM4m LBITDA and RM30m loss ytd (1HFY24: RM5m LBITDA; RM27m loss). In our core profit computation, we added back RM34m impairments incurred in 3QFY24 for the Nokh Solar Park in India. The impairment reflects higher costs increases and later-than-expected start date (of the second plant).
- Balance sheet. Loan base surged qoq from RM11b to RM14b, and net gearing increased slightly to 1.5x. If the RM1.8b perpetual securities are treated as debt, the adjusted net gearing would reflect 4.3x vs 3.4x qoq. Yinson's adjusted net debt/EBITDA (including associates) went up slightly from 3.7x to 4.3x, but is still very healthy relative to peers and standard covenants of 5x. The loan drawdown was in tandem with its project progress (especially FPSO Anna Nery, FPSO PDB, ad FPSO Agogo) and capex ytd of RM5b-6b (under cash capex classified in operating cash flow for finance lease accounting).

KEY FINANCIALS					
Year to 31 Jan (RMm)	2022	2023	2024F	2025F	2026F
Net turnover	3,607	6,324	2,599	3,052	4,291
EBITDA	1,391	1,448	1,938	2,347	3,116
Operating profit	1,086	1,137	1,540	1,890	2,288
Net profit (rep./act.)	401	588	624	798	1,038
Net profit (adj.)	403	467	624	798	1,038
EPS (sen)	11.8	13.6	18.2	23.3	30.3
PE (x)	21.1	18.2	13.6	10.7	8.2
P/B (x)	3.5	2.1	2.0	1.8	1.6
EV/EBITDA (x)	11.4	10.9	8.2	6.7	5.1
Dividend yield (%)	4.0	4.0	4.0	4.0	4.0
Net margin (%)	11.1	9.3	24.0	26.1	24.2
Net debt/(cash) to equity (%)	138.7	136.3	149.8	165.8	166.0
Interest cover (x)	3.6	2.5	3.0	3.1	3.7
ROE (%)	10.1	11.6	10.4	12.8	15.5
Consensus net profit	-	-	703	778	845
UOBKH/Consensus (x)	-	-	0.89	1.03	1.23
Source: Yinson, Bloomberg, UOB Kay Hian					

Friday, 15 December 2023

## BUY

(Maintained)

Share Price	RM2.48
Target Price	RM3.75
Upside	+51.0%

#### **COMPANY DESCRIPTION**

One of the largest global Floating, Production, Storage and Offloading (FPSO) operators, with Engineering, Construction, Procurement, Installation and Commissioning (EPCIC) capabilities.

#### **STOCK DATA**

GICS see	ctor		Energy		
Bloombe	rg ticker:		YNS MK		
Shares issued (m):				2,906.9	
Market c	ap (RMm)	:		7,209.0	
Market c	ap (US\$m	):		1,531.9	
3-mth avg daily t'over (US\$m):			ı):	1.5	
Price Per	formance				
52-week high/low			RM2	RM2.70/RM2.35	
1mth	3mth	6mth	1yr	YTD	
2.5	(2.0)	(3.9)	0.4	2.1	
Major Sh	areholder	s		%	
Yinson Legacy				16.6	
EPF				16.0	
FY24 NAV	/Share (RM)	)		1.25	
FY24 Net [	Debt/Share (	(RM)		2.66	

#### **PRICE CHART**



Source: Bloomberg

ANALYST(S)

Kong Ho Meng +603 2147 1987

homeng@uobkayhian.com



#### Regional Morning Notes

#### STOCK IMPACT

- Incoming operational FPSOs on track. The FPSO Atlanta naming ceremony in Dubai was completed recently, and this lends good confidence for the project to be on track for 2024 sailaway, and first oil by Aug 24. FPSO Atlanta has a capacity of 50,000bpd, and its design has many adaptations (such as an efficient carbon management process) that help Enauta execute swiftly a deepwater project from phase zero. The other Brazil FPSO, FPSO Maria Quitera (dubbed as PDB), is also on track for 2024 first oil.
- Non-O&G projects are also progressing well, and control on costs. Earlier, one of our key concerns for valuing Yinson (even though we do not forecast EPCIC lump sum revenues/profits), was that the "transition costs" to mature Yinson's non-O&G businesses may become uncontrollable. Fortunately, Yinson Greentech appeared to have "contained" its costs in 3QFY24, as it incurred losses of RM7m/RM20m/RM8m in the first three quarters of FY24. Also, the second Nokh solar plant officially started up on 3 Nov 23, providing new EBITDA of RM12m on top of the existing plant's RM10m. Some other key updates are tabled below.

#### **EARNINGS REVISION/RISK**

#### • No changes to FY24-26 forecasts.

#### VALUATION/RECOMMENDATION

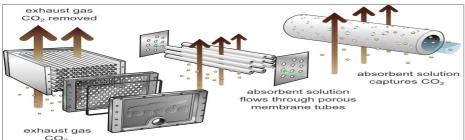
• Maintain BUY with SOTP-based target price of RM3.75. This implies 21x FY24F PE, or 8x long-term PE once FPSO Agogo contributes to earnings fully by FY26 (lifting earnings base to about RM2b). We continue to favour Yinson for its execution and bold ESG strategy to be a winner in the energy transition, although we acknowledge current price may remain undervalued, discounted by transition costs and gearing level).

#### PROGRESS OF NON-O&G/ ENERGY TRANSITION RELATED BUSINESSES

Unit	Description	Important Date
FPSO	To create a world-first post combustion carbon capture and storage (CCS) plant on FPSO Agogo. The unit will perform partial capture of CO2 from the gas turbine exhaust, using amine-based capture technology	Jun 23 – appointed Carbon Circle End-Sep 23 – First steel cut 3Q24 – Delivery date
Carbon	Became strategic investor via Series A-round on Ionada – that develops post- combustion carbon capture systems, with high 95% efficiency and with modular concept (suitable for small industries)	
Solar	Inecosolar, an 80% owned subsidiary and a solar player in Indonesia, signed a landmark agreement with Lazada Indonesia to install 396kWp of solar panels at largest logistics facility in Cimanggis, Depok, West Java.	NA
MarineEV	The all-electric cargo vessel, HydroMover, commenced operations for Singapore Port under the Goal Zero Consortium. The passenger craft, HydroGlider is targeted for readiness by end 2023	3Q23 - HydroMover End-23 – HydroGlider
ChargEV	Installed 359 chargers. Note that its sister company, Handal Indah (private unit of the Yinson family), also launched the Kempower chargers. Yinson have roaming agreements with Gentari, JomCharge and Handal Indah	Owns 270 out of 510 charters on roaming in Malaysia. Singapore roaming may add another 600
Renewables	Interested in the renewable energy (RE) export business opportunities, but requires a partner for Battery Energy Storage System (BESS)	NA

Source: UOB Kay Hian

#### IONADA CARBON CAPTURE TECHNOLOGY



Source: Ionada

#### ENVIRONMENTAL, SOCIAL, GOVERNANCE (ESG)

#### Environmental

- Advanced in carbon (CO2) reduction. Outlined climate goals roadmap to reach carbon-neutral status by 2030 and net-zero carbon status by 2050.
- Advanced in non-O&G diversification. Targets 3GW renewable energy (RE) pipeline by end-22, and 5-10GW operating portfolio by 2029.
- Safety (HSE). Nil Lost Time Injury (LTI) Frequency in FY21 (FY20: 0.71)

#### Social

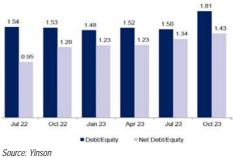
- Ranked top for active stakeholder engagements with bankers/clients/investors.

#### Governance

- Most advanced in self-monitoring and reporting of its environmental contribution.
- 50% of its board members are independent despite having family representation.

#### Friday, 15 December 2023

# **GEARING MOVEMENT, QUARTERLY**



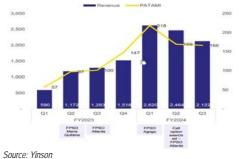
#### SOTP VALUATION @ RM4.30/US\$; 8.2% WACC

FY23F	Valuation	RM
FPSO Adoon	DCF (Blended IRR 12%)	0.07
FPSO JAK, firm contract only	DCF (IRR 14%, 74% stake)	0.75
FPSO Helang (Layang), firm	DCF, US\$280m capex + US\$50m residual value	0.29
FPSO Abigail-Joseph (AJ), firm	DCF (IRR 25%)	0.34
MOPU	11x PE	0.02
Lam Son	Redeployment	0.07
FPSOs Anna Nery and PDB	DCF (IRR 17%, both assume 75% stake)	2.51
FPSO Agogo	DCF (IRR 20%, 85% stake from 100%)	1.41
Enauta, PAJ and others	Include chance of more contract wins	1.22
(-) Minus net debt	Refinanced loan of FPSO JAK, FPSO Helang, and all perpetuals	(2.98)
SOTP (diluted)	RM3.4b shares include warrants conversion	3.75
Implied FY24F PE	-	20.6x
Implied FY26F PE	-	14.3x

#### **FPSO NON-EPCIC REVENUE/ INCOME**



**FPSO EPCIC REVENUE/ INCOME** 



# **UOBKayHian**

# Regional Morning Notes

Friday, 15 December 2023

PROFIT & LOSS				
Year to 31 Jan (RMm)	2023	2024F	2025F	2026F
Net turnover	6,324	2,599	3,052	4,291
EBITDA	1,448	1,938	2,347	3,116
Deprec. & amort.	312	398	457	828
EBIT	1,137	1,540	1,890	2,288
Total other non-operating income	424	0	0	0
Associate contributions	(16)	(4)	(4)	(4)
Net interest income/(expense)	(577)	(655)	(768)	(846)
Pre-tax profit	847	880	1,117	1,437
Тах	(257)	(224)	(273)	(337)
Minorities	(2)	(33)	(47)	(63)
Net profit	588	624	798	1,038
Net profit (adj.)	467	624	798	1,038

CASH FLOW				
Year to 31 Jan (RMm)	2023	2024F	2025F	2026F
Operating	(1,226)	1,602	1,257	1,798
Pre-tax profit	845	880	1,117	1,437
Тах	448	(224)	(273)	(337)
Deprec. & amort.	312	398	457	828
Associates	16	4	4	4
Working capital changes	(3,184)	544	(49)	(135)
Other operating cashflows	338	0	0	0
Investing	(1,056)	(1,697)	(1,824)	(1,800)
Capex (growth)	(1,357)	(2,300)	(2,500)	(2,000)
Investments	301	0	0	0
Others	0	603	676	200
Financing	793	235	327	(289)
Dividend payments	(157)	(343)	(343)	(343)
Issue of shares	0	0	0	0
Proceeds from borrowings	668	1,758	2,007	1,559
Loan repayment	(926)	(1,194)	(1,355)	(1,531)
Others/interest paid	1,208	13	19	25
Net cash inflow (outflow)	(1,489)	140	(240)	(291)
Beginning cash & cash equivalent	2,859	1,507	1,647	1,407
Changes due to forex impact	137	0	0	0
Ending cash & cash equivalent	1,507	1,647	1,407	1,116

BALANCE SHEET				
Year to 31 Jan (RMm)	2023	2024F	2025F	2026F
Fixed assets	4,266	6,171	8,137	9,222
Other LT assets	11,798	11,298	11,298	11,898
Cash/ST investment	1,507	1,647	1,407	1,116
Other current assets	1,688	1,144	1,194	1,329
Total assets	19,259	20,261	22,036	23,565
ST debt	1,194	1,355	1,531	1,721
Other current liabilities	1,446	1,037	924	1,966
LT debt	8,390	9,404	10,505	10,984
Other LT liabilities	1,767	1,833	2,097	1,320
Shareholders' equity	5,927	6,083	6,412	6,982
Minority interest	535	548	567	592
Total liabilities & equity	19,259	20,261	22,036	23,565

#### **KEY METRICS**

Year to 31 Jan (%)	2023	2024F	2025F	2026F
Profitability				
EBITDA margin	22.9	74.5	76.9	72.6
Pre-tax margin	13.4	33.9	36.6	33.5
Net margin	9.3	24.0	26.1	24.2
ROA	3.4	3.2	3.8	4.6
ROE	11.6	10.4	12.8	15.5
Growth				
Turnover	75.3	(58.9)	17.4	40.6
EBITDA	4.1	33.8	21.1	32.8
Pre-tax profit	18.3	3.9	26.9	28.6
Net profit	46.7	6.0	27.9	30.1
Net profit (adj.)	15.9	33.5	27.9	30.1
EPS	15.9	33.5	27.9	30.1
Leverage				
Debt to total capital	59.7	61.9	63.3	62.7
Debt to equity	161.7	176.9	187.7	182.0
Net debt/(cash) to equity	136.3	149.8	165.8	166.0
Interest cover (x)	2.5	3.0	3.1	3.7

### Regional Morning Notes

Friday, 15 December 2023

#### Disclosures/Disclaimers

This report is prepared by UOB Kay Hian Private Limited ("UOBKH"), which is a holder of a capital markets services licence and an exempt financial adviser in Singapore.

This report is provided for information only and is not an offer or a solicitation to deal in securities or to enter into any legal relations, nor an advice or a recommendation with respect to such securities.

**This report is prepared for general circulation.** It does not have regard to the specific investment objectives, financial situation and the particular needs of any recipient hereof. Advice should be sought from a financial adviser regarding the suitability of the investment product, taking into account the specific investment objectives, financial situation or particular needs of any person in receipt of the recommendation, before the person makes a commitment to purchase the investment product.

This report is confidential. This report may not be published, circulated, reproduced or distributed in whole or in part by any recipient of this report to any other person without the prior written consent of UOBKH. This report is not directed to or intended for distribution to or use by any person or any entity who is a citizen or resident of or located in any locality, state, country or any other jurisdiction as UOBKH may determine in its absolute discretion, where the distribution, publication, availability or use of this report would be contrary to applicable law or would subject UOBKH and its connected persons (as defined in the Financial Advisers Act, Chapter 110 of Singapore) to any registration, licensing or other requirements within such jurisdiction.

The information or views in the report ("Information") has been obtained or derived from sources believed by UOBKH to be reliable. However, UOBKH makes no representation as to the accuracy or completeness of such sources or the Information and UOBKH accepts no liability whatsoever for any loss or damage arising from the use of or reliance on the Information. UOBKH and its connected persons may have issued other reports expressing views different from the Information and all views expressed in all reports of UOBKH and its connected persons are subject to change without notice. UOBKH reserves the right to act upon or use the Information at any time, including before its publication herein.

Except as otherwise indicated below, (1) UOBKH, its connected persons and its officers, employees and representatives may, to the extent permitted by law, transact with, perform or provide broking, underwriting, corporate finance-related or other services for or solicit business from, the subject corporation(s) referred to in this report; (2) UOBKH, its connected persons and its officers, employees and representatives may also, to the extent permitted by law, transact with, perform or provide broking or other services for or solicit business from, other persons in respect of dealings in the securities referred to in this report or other investments related thereto; (3) the officers, employees and representatives of UOBKH may also serve on the board of directors or in trustee positions with the subject corporation(s) referred to in this report. (All of the foregoing is hereafter referred to as the "Subject Business"); and (4) UOBKH may otherwise have an interest (including a proprietary interest) in the subject corporation(s) referred to in this report.

As of the date of this report, no analyst responsible for any of the content in this report has any proprietary position or material interest in the securities of the corporation(s) which are referred to in the content they respectively author or are otherwise responsible for.

#### **IMPORTANT DISCLOSURES FOR U.S. PERSONS**

This research report was prepared by UOBKH, a company authorized, as noted above, to engage in securities activities in Singapore. UOBKH is not a registered broker-dealer in the United States and, therefore, is not subject to U.S. rules regarding the preparation of research reports and the independence of research analysts. This research report is provided for distribution by UOBKH (whether directly or through its US registered broker dealer affiliate named below) to "major U.S. institutional investors" in reliance on the exemption from registration provided by Rule 15a-6 of the U.S. Securities Exchange Act of 1934, as amended (the "Exchange Act"). All US persons that receive this document by way of distribution from or which they regard as being from UOBKH by their acceptance thereof represent and agree that they are a major institutional investor and understand the risks involved in executing transactions in securities.

Any U.S. recipient of this research report wishing to effect any transaction to buy or sell securities or related financial instruments based on the information provided in this research report should do so only through UOB Kay Hian (U.S.) Inc ("UOBKHUS"), a registered brokerdealer in the United States. Under no circumstances should any recipient of this research report effect any transaction to buy or sell securities or related financial instruments through UOBKH.

UOBKHUS accepts responsibility for the contents of this research report, subject to the terms set out below, to the extent that it is delivered to and intended to be received by a U.S. person other than a major U.S. institutional investor.

The analyst whose name appears in this research report is not registered or qualified as a research analyst with the Financial Industry Regulatory Authority ("FINRA") and may not be an associated person of UOBKHUS and, therefore, may not be subject to applicable restrictions under FINRA Rules on communications with a subject company, public appearances and trading securities held by a research analyst account.

# **UOBKayHian**

## Regional Morning <u>Notes</u>

Friday, 15 December 2023

#### Analyst Certification/Regulation AC

Each research analyst of UOBKH who produced this report hereby certifies that (1) the views expressed in this report accurately reflect his/her personal views about all of the subject corporation(s) and securities in this report; (2) the report was produced independently by him/her; (3) he/she does not carry out, whether for himself/herself or on behalf of UOBKH or any other person, any of the Subject Business involving any of the subject corporation(s) or securities referred to in this report; and (4) he/she has not received and will not receive any compensation that is directly or indirectly related or linked to the recommendations or views expressed in this report or to any sales, trading, dealing or corporate finance advisory services or transaction in respect of the securities in this report. However, the compensation received by each such research analyst is based upon various factors, including UOBKH's total revenues, a portion of which are generated from UOBKH's business of dealing in securities.

Reports are distributed in the respective countries by the respective entities and are subject to the additional restrictions listed in the following table.

General	This report is not intended for distribution, publication to or use by any person or entity who is a citizen or resident of or located in any country or jurisdiction where the distribution, publication or use of this report would be contrary to applicable law or regulation.
Hong Kong	This report is distributed in Hong Kong by UOB Kay Hian (Hong Kong) Limited ("UOBKHHK"), which is regulated by the Securities and Futures Commission of Hong Kong. Neither the analyst(s) preparing this report nor his associate, has trading and financial interest and relevant relationship specified under Para. 16.4 of Code of Conduct in the listed corporation covered in this report. UOBKHHK does not have financial interests and business relationship specified under Para. 16.5 of Code of Conduct with the listed corporation covered in this report. UOBKHHK does not have financial interests and business relationship specified under Para. 16.5 of Code of Conduct with the listed corporation covered in this report. Where the report is distributed in Hong Kong and contains research analyses or reports from a foreign research house, please note: (i) recipients of the analyses or reports are to contact UOBKHHK (and not the relevant foreign research house) in Hong Kong in respect of any matters arising from, or in connection with, the analysis or report; and (ii) to the extent that the analyses or reports are delivered to and intended to be received by any person in Hong Kong who is not a professional investor, or institutional investor, UOBKHHK accepts legal responsibility for the contents of the analyses or reports only to the extent required by law.
Indonesia	This report is distributed in Indonesia by PT UOB Kay Hian Sekuritas, which is regulated by Financial Services Authority of Indonesia ("OJK"). Where the report is distributed in Indonesia and contains research analyses or reports from a foreign research house, please note recipients of the analyses or reports are to contact PT UOBKH (and not the relevant foreign research house) in Indonesia in respect of any matters arising from, or in connection with, the analysis or report.
Malaysia	Where the report is distributed in Malaysia and contains research analyses or reports from a foreign research house, the recipients of the analyses or reports are to contact UOBKHM (and not the relevant foreign research house) in Malaysia, at +603-21471988, in respect of any matters arising from, or in connection with, the analysis or report as UOBKHM is the registered person under CMSA to distribute any research analyses in Malaysia.
Singapore	This report is distributed in Singapore by UOB Kay Hian Private Limited ("UOBKH"), which is a holder of a capital markets services licence and an exempt financial adviser regulated by the Monetary Authority of Singapore.Where the report is distributed in Singapore and contains research analyses or reports from a foreign research house, please note: (i) recipients of the analyses or reports are to contact UOBKH (and not the relevant foreign research house) in Singapore in respect of any matters arising from, or in connection with, the analysis or report; and (ii) to the extent that the analyses or reports are delivered to and intended to be received by any person in Singapore who is not an accredited investor, expert investor or institutional investor, UOBKH accepts legal responsibility for the contents of the analyses or reports only to the extent required by law.
Thailand	This report is distributed in Thailand by UOB Kay Hian Securities (Thailand) Public Company Limited, which is regulated by the Securities and Exchange Commission of Thailand.
United Kingdom	This report is being distributed in the UK by UOB Kay Hian (U.K.) Limited, which is an authorised person in the meaning of the Financial Services and Markets Act and is regulated by The Financial Conduct Authority. Research distributed in the UK is intended only for institutional clients.
United States of America ('U.S.')	This report cannot be distributed into the U.S. or to any U.S. person or entity except in compliance with applicable U.S. laws and regulations. It is being distributed in the U.S. by UOB Kay Hian (US) Inc, which accepts responsibility for its contents. Any U.S. person or entity receiving this report and wishing to effect transactions in any securities referred to in the report should contact UOB Kay Hian (US) Inc. directly.

Copyright 2023, UOB Kay Hian Pte Ltd. All rights reserved.

http://research.uobkayhian.com

RCB Regn. No. 197000447W