Regional Morning Notes

COMPANY RESULTS

Sapura Energy (SAPE MK)

1QFY24: Core Loss On Track, Better Rig Utilisation By 2HFY24

SAPE's 1QFY24 core loss/EBITDA were deemed on track. The recent contract wins of RM1.4b will help bring stronger 2HFY24 profits, on the back of more lucrative E&C works and new rig contracts. While it continues to progress on its reset plan, the delayed PN17 regularisation plan and ongoing project slippage risks (ONGC platform) will weigh on existing share price sentiment. Maintain HOLD. Trim target price to RM0.04, which assumes a delayed sustainable recovery from PN17.

1QFY24 RESULTS

Year to 31 Jan (RMm)	1QFY24	qoq % chg	yoy % chg	Ytd FY24 (RMm)	yoy % chg	Comments
Revenue	951.7	(21.8)	7.4	951.7	(21.8)	
- E&C*	574.8	(18.9)	(2.2)	574.8	(18.9)	Lower completion progress on monsoon
- O&M*	144.5	11.6	19.5	144.5	11.6	
- Drilling	294.6	(18.9)	27.1	294.6	(18.9)	Lower operating rigs of 10, vs 11 qoq
PBT	173.5	(123.9)	79.2	173.5	(123.9)	Depreciation halved gog to RM95m
- E&C	71.3	21.8	48.7	71.3	21.8	1QFY24 EBITDA: RM46m, vs RM62m yoy
- O&M	(0.0)	(100.1)	(100.1)	(0.0)	(100.1)	1QFY24 O&M EBITDA: RM7m vs RM31m yoy
- Drilling	0.9	(98.0)	(101.7)	0.9	(98.0)	1QFY24 rig EBITDA: RM130m vs RM50m yoy
Finance cost	(185.1)	(0.5)	47.6	(185.1)	(0.5)	
Associates	117.8	(154.7)	50.2	117.8	(154.7)	E&P associate profit: RM43m vs RM41m yoy
Pre-tax profit	173.5	(105.2)	79.2	173.5	(105.2)	
Income tax	(29.6)	(205.8)	214.3	(29.6)	(205.8)	
Reported profit	146.1	(104.4)	58.9	146.1	(104.4)	
Core profit	(71.5)	(183.4)	(57.7)	(71.5)	(183.4)	Exclude RM0.22b forex gains
* FRC . Engineering	and Construction	. ORM. Oper	ation and Mai	ntononoo, EPT). Euplaration	and Draduction

* E&C : Engineering and Construction; O&M: Operation and Maintenance; E&P: Exploration and Production Source: Sapura Energy

RESULTS

- 1QFY24 core loss and EBITDA of RM227m are on track vs our/consensus forecasts, even though Sapura Energy's (SAPE) EBITDA was weaker vs RM253m qoq. The weaker results were expected due to: a) lower completion and claims compensation progress for E&C projects, b) lower operating rigs at 10 (vs 11 in 4QFY23), and c) profit breakeven only for the O&M division (despite higher revenue qoq) given the higher industry opex. We expect EBITDA and profit generation to be stronger in 2HFY24, largely from higher rig utilisation.
- EBITDA must remain steady, to generate RM4.75b funds to pay off debt. The RM4.75b is planned from a combination of RM1.8b injection from a white knight, an indicative RM2.3b sale of the upstream associate unit SapuraOMV, and continuous EBITDA generation or RM250m per quarter must be maintained. Its borrowings base remains stickily high at RM10.7b, especially after obtaining further extension of the restraining orders from 11 Jun 23 to 10 Mar 24.

KEY FINANCIALS

Year to 31 Jan (RMm)	2022	2023	2024F	2025F	2026F
Net turnover	4,100	4,551	4,017	4,145	4,272
EBITDA	(2,279)	642	707	754	801
Operating profit	(2,801)	93	47	142	108
Net profit (rep./act.)	(9,051)	(3,204)	(216)	(155)	(175)
Net profit (adj.)	(3,441)	(124)	(216)	(155)	(175)
EPS (sen)	(17.8)	(0.6)	(1.1)	(0.8)	(0.9)
PE (x)	n.m.	n.m.	n.m.	n.m.	n.m.
P/B (x)	8.0	(0.2)	(0.6)	(1.2)	(0.5)
EV/EBITDA (x)	n.m.	16.0	14.6	13.7	12.9
Dividend yield (%)	0.0	0.0	0.0	0.0	0.0
Net margin (%)	(220.7)	(70.4)	(5.4)	(3.7)	(4.1)
Net debt/(cash) to equity (%)	11,698.2	(333.7)	(682.6)	(945.9)	(402.5)
Interest cover (x)	(4.5)	1.1	1.3	1.3	1.7
ROE (%)	n.a.	n.a.	n.a.	n.a.	n.a.
Consensus net profit	-	-	(318)	(222)	(358)
UOBKH/Consensus (x)	-	-	0.68	0.70	0.49

Source: Sapura Energy, Bloomberg, UOB Kay Hian

n.m. : not meaningful; negative P/E, EV/EBITDA reflected as "n.m."

HOLD

(Maintained)

Share Price	RM0.04
Target Price	RM0.04
Upside	+6.0%
(Previous TP	RM0.05)

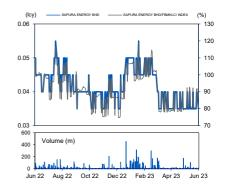
COMPANY DESCRIPTION

Integrated engineering, procurement, construction, installation and commissioning (EPCIC) oil & gas player.

STOCK DATA

GICS sec	tor		Energy			
Bloomber	g ticker:		SAPE MK			
Shares is	sued (m)		15,979.1			
Market ca	p (RMm)	:		559.3		
Market ca	p (US\$m	ı):		119.6		
3-mth avg			m):	0.2		
Price Perf	ormance	(%)				
52-week hig	h/low		RM0.0	RM0.055/RM0.035		
1mth	3mth	6mth	1yr	YTD		
0.0	(22.2)	(12.5)	(22.2)	0.0		
Major Sha	reholder	S		%		
Skim Amana	ah Saham	Bumiputera	1	36.0		
STSB				12.5		
-			-			
FY24 NAV/S	Share (RM))		(0.06)		
FY24 Net D	ebt/Share	(RM)		0.40		

PRICE CHART



Source: Bloomberg

ANALYST(S)

Kong Ho Meng +603 2147 1987

homeng@uobkayhian.com

UOBKayHian

Regional Morning Notes

STOCK IMPACT

- Won RM1.4b new contracts ytd. This boosted its orderbook to RM5.8b, and >70% of which are overseas projects. Most of the new wins (about RM979m) are for the E&C segment, and out of this, 58% are related to transportation and installation (T&I) contracts for the Western Hemisphere. About 90% of its bidbook are directed towards overseas projects. The higher mix of T&I E&C projects is aligned with the group's target to be more focused on Atlantic markets and decommissioning opportunities. The new RM352m rigs contracts secured are for Sapura Berani, Sapura Esperanza, Sapura Pelaut and Sapura Alliance.
- Rig utilisation will take time to reach full mode by 2HFY24. By 23 Jan, Sapura Pelaut had completed its contract for Enquest and was warmed stacked throughout 1QFY24. Westwood reported that Sapura Pelaut was recently mobilised in May 23 (2QFY24) for Petronas Carigali for a 4-5-month job. However, Sapura Alliance was reported to have completed its contract in Brunei by end-May 23, and is now warm stacked, but it appears that Petronas Carigali has employed Sapura Alliance for work in the near term.
- E&C projects update. E&C vessels had begun works for 2023 Malaysia programme since Mar 23, with the first project being the mobilisation of Sapura 1200 for the Timi project. The Lumut Fabrication yard had two ongoing major E&C platform projects, namely the Mubadala Mercury Removal Unit (MRU) and ONGC KG-98/2 Gas Processing Platform. The Mubadala MRU successfully sailed away on 2 May 23, however ONGC's platform remains in the yard. In our view, The ONGC project is at risk of facing further slippage/earnings risks based on ONGC's latest guidance of a delay in the KG-98/2 first production from Jun 23 to Aug-Oct 23, and its social media posting whereby the ONGC Director of Production Pankaj Kumar had to personally visit the yard in recent months to review the progress, shows the increasing urgency to meet project timelines.
- Progress in reset plan, but long way to go. SAPE had validated RM1.5b in claims from 2,000 vendors through its Proof of Debt exercise, and the adjudication process is almost complete, with only eight more claims outstanding. SAPE will also strive to rescope certain ongoing E&C contracts, although this may appear to be challenging, especially for: a) the Salman project (announced on 27 Sep 19), b) ONGC platform (announced on 6 Dec 18), c) Dorado wellhead platform (announced on 30 Sep 21), and d) SBM Pipeline Rejuvenation (announced on 3 Jun 20).

EARNINGS REVISION/RISK

- Retain forecasts of RM0.2b-0.3b losses, and EBITDA of RM0.7b.
- VALUATION/RECOMMENDATION
- Retain HOLD, but trim diluted target price to RM0.04. Our valuation assumes a scenario
 of the white knight entry and SapuraOMV sale to be successful, to raise proceeds of RM4b,
 with an assumed RM2.3b minimum price for the SapuraOMV valuation. Its auditor issued an
 unqualified opinion given the material future uncertainties, and SAPE was granted more time
 to submit its PN17 regularisation plan by end-Nov 23.
- Hence, we trim target price further from RM0.05, as recent events will delay any major near-term share price catalysts. We observed that SAPE appears to be boosting its involvement in training human capital (not only for its own global projects, but may be for the overall O&G industry), and the logistics/supply chain management business (which may include non-O&G/ports sectors), but we are unsure if they will be new revenue streams. All in all, risk-reward is balanced, as it factors both SAPE's financial condition and its existing project execution.

ENVIRONMENTAL, SOCIAL, GOVERNANCE (ESG)

Environmental

- SAPE strives to report on its greenhouse gas emissions and reduction target.

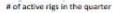
Social

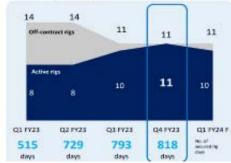
- Diversity. 28% of total staff are female; staff comprises 37 nationalities as of FY21.

- Governance
- 55% of its board members are independent.

Tuesday, 27 June 2023


RIG UTILISATION TREND (AS OF 1QFY24)





Source: Sapura Energy





Source: RigLogix

RM5.6 BILLION ORDERBOOK (AS AT FY23)



Source: Sapura Energy

KEY TARGETS MOVING FORWARD

Ta	argeted asset deployments and bids
-	>85% rig utilisation: Nine rigs secured in SouthEast Asia
	(SEA), one in West Africa;.
-	Expand O&M positioning into SEA region.
-	E&C: Maintain Atlantic and SEA market share, expand
	decommissioning works.
-	E&C: >65% utilisation for key vessels S1200, S2000 and
	Constructor; >95% utilisation for six Brazilian JV vessels.
70	0% of FY24 revenues are secured.
0.	8x book-to-bill ratio

B.R.E.D : Bid Right, Execute, Discipline

Source: Sapura Energy

UOBKayHian

Regional Morning Notes

Tuesday, 27 June 2023

PROFIT & LOSS				
Year to 31 Jan (RMm)	2023	2024F	2025F	2026F
Net turnover	4,551	4,017	4,145	4,272
EBITDA	642	707	754	801
Deprec. & amort.	549	660	612	693
EBIT	93	47	142	108
Total other non-operating income	n.a.	0	0	0
Associate contributions	(39)	357	332	281
Net interest income/(expense)	(609)	(540)	(560)	(479)
Pre-tax profit	(3,149)	(137)	(85)	(90)
Тах	(72)	(97)	(88)	(103)
Minorities	18	18	18	18
Net profit	(3,204)	(216)	(155)	(175)
Net profit (adj.)	(124)	(216)	(155)	(175)

Net profit	(3,204)	(216)	(155)	(175)	Minority interest
Net profit (adj.)	(124)	(216)	(155)	(175)	Total liabilities & ed
CASH FLOW					KEY METRICS
Year to 31 Jan (RMm)	2023	2024F	2025F	2026F	Year to 31 Jan (%)
Operating	389	19	138	868	Profitability
Pre-tax profit	(3,149)	(137)	(85)	(90)	EBITDA margin
Тах	(62)	(97)	(88)	(103)	Pre-tax margin
Deprec. & amort.	549	660	612	693	Net margin
Working capital changes	(192)	(591)	(528)	170	ROA
Other operating cashflows	3,243	183	228	198	ROE
Investing	143	1,952	1,752	752	
Capex (growth)	(235)	(270)	(270)	(270)	Growth
Investments	0	0	0	0	Turnover
Proceeds from sale of assets	349	0	0	0	EBITDA
Others	28	2,222	2,022	1,022	Pre-tax profit
Financing	(279)	(2,373)	(873)	(1,373)	Net profit
Dividend payments	0	0	0	0	Net profit (adj.)
Proceeds from borrowings	(391)	(2,000)	(500)	(1,000)	EPS
Loan repayment	(373)	(373)	(373)	(373)	
Others/interest paid	485	0	0	0	Leverage
Net cash inflow (outflow)	252	(402)	1,017	247	Debt to total capital
Beginning cash & cash equivalent	718	851	851	449	Debt to equity
Changes due to forex impact	(119)	0	0	0	Net debt/(cash) to ed
Ending cash & cash equivalent	851	449	1,868	696	Interest cover (x)

BALANCE SHEET				
Year to 31 Jan (RMm)	2023	2024F	2025F	2026F
Fixed assets	5,080	4,690	5,350	4,960
Other LT assets	4,823	4,581	2,252	1,813
Cash/ST investment	851	449	1,868	696
Other current assets	1,958	1,978	2,041	1,987
Total assets	12,712	11,697	11,510	9,455
ST debt	10,616	8,243	7,370	5,997
Other current liabilities	4,924	4,445	4,571	4,624
LT debt	0	0	0	0
Other LT liabilities	125	178	178	178
Shareholders' equity	(2,926)	(1,142)	(582)	(1,317)
Minority interest	(27)	(27)	(27)	(27)
Total liabilities & equity	12,712	11,697	11,510	9,455

KEY METRICS				
Year to 31 Jan (%)	2023	2024F	2025F	2026F
Profitability				
EBITDA margin	14.1	17.6	18.2	18.7
Pre-tax margin	(69.2)	(3.4)	(2.1)	(2.1)
Net margin	(70.4)	(5.4)	(3.7)	(4.1)
ROA	n.a.	n.a.	n.a.	n.a.
ROE	n.a.	n.a.	n.a.	n.a.
Growth				
Turnover	11.0	(11.7)	3.2	3.1
EBITDA	n.a.	10.0	6.7	6.2
Pre-tax profit	n.a.	n.a.	n.a.	n.a.
Net profit	n.a.	n.a.	n.a.	n.a.
Net profit (adj.)	n.a.	n.a.	n.a.	n.a.
EPS	n.a.	n.a.	n.a.	n.a.
Leverage				
Debt to total capital	138.5	116.5	109.0	128.9
Debt to equity	(362.8)	(721.9)	(1,267.1)	(455.3)
Net debt/(cash) to equity	(333.7)	(682.6)	(945.9)	(402.5)
Interest cover (x)	1.1	1.3	1.3	1.7



Regional Morning Notes

Tuesday, 27 June 2023

Disclosures/Disclaimers

This report is prepared by UOB Kay Hian Private Limited ("UOBKH"), which is a holder of a capital markets services licence and an exempt financial adviser in Singapore.

This report is provided for information only and is not an offer or a solicitation to deal in securities or to enter into any legal relations, nor an advice or a recommendation with respect to such securities.

This report is prepared for general circulation. It does not have regard to the specific investment objectives, financial situation and the particular needs of any recipient hereof. Advice should be sought from a financial adviser regarding the suitability of the investment product, taking into account the specific investment objectives, financial situation or particular needs of any person in receipt of the recommendation, before the person makes a commitment to purchase the investment product.

This report is confidential. This report may not be published, circulated, reproduced or distributed in whole or in part by any recipient of this report to any other person without the prior written consent of UOBKH. This report is not directed to or intended for distribution to or use by any person or any entity who is a citizen or resident of or located in any locality, state, country or any other jurisdiction as UOBKH may determine in its absolute discretion, where the distribution, publication, availability or use of this report would be contrary to applicable law or would subject UOBKH and its connected persons (as defined in the Financial Advisers Act, Chapter 110 of Singapore) to any registration, licensing or other requirements within such jurisdiction.

The information or views in the report ("Information") has been obtained or derived from sources believed by UOBKH to be reliable. However, UOBKH makes no representation as to the accuracy or completeness of such sources or the Information and UOBKH accepts no liability whatsoever for any loss or damage arising from the use of or reliance on the Information. UOBKH and its connected persons may have issued other reports expressing views different from the Information and all views expressed in all reports of UOBKH and its connected persons are subject to change without notice. UOBKH reserves the right to act upon or use the Information at any time, including before its publication herein.

Except as otherwise indicated below, (1) UOBKH, its connected persons and its officers, employees and representatives may, to the extent permitted by law, transact with, perform or provide broking, underwriting, corporate finance-related or other services for or solicit business from, the subject corporation(s) referred to in this report; (2) UOBKH, its connected persons and its officers, employees and representatives may also, to the extent permitted by law, transact with, perform or provide broking or other services for or solicit business from, other persons in respect of dealings in the securities referred to in this report or other investments related thereto; (3) the officers, employees and representatives of UOBKH may also serve on the board of directors or in trustee positions with the subject corporation(s) referred to in this report. (All of the foregoing is hereafter referred to as the "Subject Business"); and (4) UOBKH may otherwise have an interest (including a proprietary interest) in the subject corporation(s) referred to in this report.

As of the date of this report, no analyst responsible for any of the content in this report has any proprietary position or material interest in the securities of the corporation(s) which are referred to in the content they respectively author or are otherwise responsible for.

IMPORTANT DISCLOSURES FOR U.S. PERSONS

This research report was prepared by UOBKH, a company authorized, as noted above, to engage in securities activities in Singapore. UOBKH is not a registered broker-dealer in the United States and, therefore, is not subject to U.S. rules regarding the preparation of research reports and the independence of research analysts. This research report is provided for distribution by UOBKH (whether directly or through its US registered broker dealer affiliate named below) to "major U.S. institutional investors" in reliance on the exemption from registration provided by Rule 15a-6 of the U.S. Securities Exchange Act of 1934, as amended (the "Exchange Act"). All US persons that receive this document by way of distribution from or which they regard as being from UOBKH by their acceptance thereof represent and agree that they are a major institutional investor and understand the risks involved in executing transactions in securities.

Any U.S. recipient of this research report wishing to effect any transaction to buy or sell securities or related financial instruments based on the information provided in this research report should do so only through UOB Kay Hian (U.S.) Inc ("UOBKHUS"), a registered brokerdealer in the United States. Under no circumstances should any recipient of this research report effect any transaction to buy or sell securities or related financial instruments through UOBKH.

UOBKHUS accepts responsibility for the contents of this research report, subject to the terms set out below, to the extent that it is delivered to and intended to be received by a U.S. person other than a major U.S. institutional investor.

The analyst whose name appears in this research report is not registered or qualified as a research analyst with the Financial Industry Regulatory Authority ("FINRA") and may not be an associated person of UOBKHUS and, therefore, may not be subject to applicable restrictions under FINRA Rules on communications with a subject company, public appearances and trading securities held by a research analyst account.

UOBKayHian

Regional Morning <u>Notes</u>

Tuesday, 27 June 2023

Analyst Certification/Regulation AC

Each research analyst of UOBKH who produced this report hereby certifies that (1) the views expressed in this report accurately reflect his/her personal views about all of the subject corporation(s) and securities in this report; (2) the report was produced independently by him/her; (3) he/she does not carry out, whether for himself/herself or on behalf of UOBKH or any other person, any of the Subject Business involving any of the subject corporation(s) or securities referred to in this report; and (4) he/she has not received and will not receive any compensation that is directly or indirectly related or linked to the recommendations or views expressed in this report or to any sales, trading, dealing or corporate finance advisory services or transaction in respect of the securities in this report. However, the compensation received by each such research analyst is based upon various factors, including UOBKH's total revenues, a portion of which are generated from UOBKH's business of dealing in securities.

Reports are distributed in the respective countries by the respective entities and are subject to the additional restrictions listed in the following table.

General	This report is not intended for distribution, publication to or use by any person or entity who is a citizen or resident of or located in any country or jurisdiction where the distribution, publication or use of this report would be contrary to applicable law or regulation.
Hong Kong	This report is distributed in Hong Kong by UOB Kay Hian (Hong Kong) Limited ("UOBKHHK"), which is regulated by the Securities and Futures Commission of Hong Kong. Neither the analyst(s) preparing this report nor his associate, has trading and financial interest and relevant relationship specified under Para. 16.4 of Code of Conduct in the listed corporation covered in this report. UOBKHHK does not have financial interests and business relationship specified under Para. 16.5 of Code of Conduct with the listed corporation covered in this report. UOBKHHK does not have financial interests and business relationship specified under Para. 16.5 of Code of Conduct with the listed corporation covered in this report. Where the report is distributed in Hong Kong and contains research analyses or reports from a foreign research house, please note: (i) recipients of the analyses or reports are to contact UOBKHHK (and not the relevant foreign research house) in Hong Kong in respect of any matters arising from, or in connection with, the analysis or report; and (ii) to the extent that the analyses or reports are delivered to and intended to be received by any person in Hong Kong who is not a professional investor, or institutional investor, UOBKHHK accepts legal responsibility for the contents of the analyses or reports only to the extent required by law.
Indonesia	This report is distributed in Indonesia by PT UOB Kay Hian Sekuritas, which is regulated by Financial Services Authority of Indonesia ("OJK"). Where the report is distributed in Indonesia and contains research analyses or reports from a foreign research house, please note recipients of the analyses or reports are to contact PT UOBKH (and not the relevant foreign research house) in Indonesia in respect of any matters arising from, or in connection with, the analysis or report.
Malaysia	Where the report is distributed in Malaysia and contains research analyses or reports from a foreign research house, the recipients of the analyses or reports are to contact UOBKHM (and not the relevant foreign research house) in Malaysia, at +603-21471988, in respect of any matters arising from, or in connection with, the analysis or report as UOBKHM is the registered person under CMSA to distribute any research analyses in Malaysia.
Singapore	This report is distributed in Singapore by UOB Kay Hian Private Limited ("UOBKH"), which is a holder of a capital markets services licence and an exempt financial adviser regulated by the Monetary Authority of Singapore.Where the report is distributed in Singapore and contains research analyses or reports from a foreign research house, please note: (i) recipients of the analyses or reports are to contact UOBKH (and not the relevant foreign research house) in Singapore in respect of any matters arising from, or in connection with, the analysis or report; and (ii) to the extent that the analyses or reports are delivered to and intended to be received by any person in Singapore who is not an accredited investor, expert investor or institutional investor, UOBKH accepts legal responsibility for the contents of the analyses or reports only to the extent required by law.
Thailand	This report is distributed in Thailand by UOB Kay Hian Securities (Thailand) Public Company Limited, which is regulated by the Securities and Exchange Commission of Thailand.
United Kingdom	This report is being distributed in the UK by UOB Kay Hian (U.K.) Limited, which is an authorised person in the meaning of the Financial Services and Markets Act and is regulated by The Financial Conduct Authority. Research distributed in the UK is intended only for institutional clients.
United States of America ('U.S.')	This report cannot be distributed into the U.S. or to any U.S. person or entity except in compliance with applicable U.S. laws and regulations. It is being distributed in the U.S. by UOB Kay Hian (US) Inc, which accepts responsibility for its contents. Any U.S. person or entity receiving this report and wishing to effect transactions in any securities referred to in the report should contact UOB Kay Hian (US) Inc. directly.

Copyright 2023, UOB Kay Hian Pte Ltd. All rights reserved.

http://research.uobkayhian.com

RCB Regn. No. 197000447W