Thursday, 04 April 2024

# SECTOR UPDATE

# **REITs - Singapore**

The Uneven Pace Of Monetary Easing

Interest rates have peaked but the pace of monetary easing is uneven. The ECB is likely to cut interest rates ahead of the FED. Maintain OVERWEIGHT. Our top picks are hospitality and retail plays, which benefit from a continued recovery in visitor arrivals and resilient consumer spending: BUY CLAS (Target: S\$1.45), FEHT (Target: S\$0.82), FCT (Target: S\$2.73) and LREIT (Target: S\$0.93). BUY FLT (Target: S\$1.52) and KDCREIT (Target: S\$2.10) due to a high proportion of Euro-denominated borrowings.

#### WHAT'S NEW

- While the easing cycle appears to have descended broadly across developed countries, the timing and pace of rate cuts differ from one country to another.
- SNB fired the first salvo in March. Swiss National Bank (SNB) was the first central bank to start easing monetary policy with a 25bp cut to its main policy rate to 1.5% on 21 Mar 24. Inflation has dipped to 1.2% in Feb 24, staying within SNB's target of 0-2% for nine consecutive months. SNB expects inflation to remain within the targeted range over the next few years. The move caught the market by surprise.
- ECB anticipates commencement of monetary easing in June. Economic growth is slowing in the euro zone with consumers holding back purchases, while companies are reducing capex. The European Central Bank (ECB) has lowered its GDP forecast from 0.8% to 0.6% for 2024. Inflation has receded rapidly from its peak of 10.6% in Oct 22. The ECB projected inflation at 2.3% in 2024 and 2.0% in 2025, inching ever closer to the target of 2.0%. Christine Lagarde, the president of ECB, guided the first rate cut in Jun 24 if upcoming data on inflation and wages are in line with projections.
- FED to commence tapering pace of QT. The Fed is currently reducing its holdings of Treasury securities by up to US\$60b per month and agency mortgage-backed securities by up to US\$35b per month. The Fed has already reduced the size of its balance sheet by US\$1.5t. Chairman Jerome Powell has confirmed that it would be appropriate to slow the pace of run-off for the Fed's balance sheet "fairly soon" during the last FOMC meeting on 20 Mar 24. The move could potentially reduce volatility in treasury markets.
- FED adopting wait-and-see approach for rate cuts. The Fed paused rate hike for the fifth consecutive FOMC meeting on 20 Mar 24. The median projected path for Fed Funds Rate is 4.6% by end-24 (unchanged) and 3.9% by end-25 (previous: 3.6%), indicating rate cuts of 75bp in 2024 (unchanged) and 75bp in 2025 (previous: 100bp). While the Fed is on track to cut interest rates within 2024, the timing and magnitude of rate cuts remain uncertain. Data on inflation were "bumpy" in January and February. The Fed could afford to be patient before making the first decisive rate cut given current resilient economic growth and strong labour market.

#### **ACTION**

Maintain OVERWEIGHT. We focus on blue chip S-REITs with resilient balance sheets to
weather external uncertainties. Hospitality REITs: BUY CLAS (Target: S\$1.45) and FEHT
(Target: S\$0.82). Retail REITs: BUY FCT (Target: S\$2.73) and LREIT (Target: S\$0.93). SREITs with high proportion of Euro-denominated borrowings: BUY FLT (Target: S\$1.52) and
KDCREIT (Target: S\$2.10).

## **OVERWEIGHT**

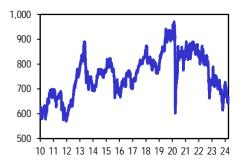
(Maintained)

#### **TOP BUYS**

| Company | Rec | Share<br>Price | Target<br>Price |
|---------|-----|----------------|-----------------|
|         |     | (S\$)          | (S\$)           |
| CLAS    | BUY | 0.94           | 1.45            |
| FEHT    | BUY | 0.63           | 0.82            |
| FCT     | BUY | 2.16           | 2.73            |
| LREIT   | BUY | 0.57           | 0.93            |
| FLT     | BUY | 1.05           | 1.52            |
| KDCREIT | BUY | 1.70           | 2.10            |

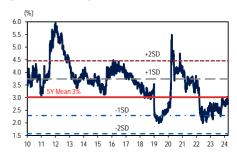
Source: UOB Kay Hian

#### **FTSE ST ALL-SHARE REITS INDEX**



Source: UOB Kay Hian

## S-REIT YIELD SPREAD



Source: UOB Kay Hian

#### ANALYST(S)

Jonathan Koh, CFA, MSc Econ +65 6590 6620 jonathankoh@uobkayhian.com

#### PEER COMPARISON - TOP BUYS

|                     |            |     | Price    | Target | Mkt Cap |      |      | Yield (%) |        | Debt to    | Debt to    | P/NAV |
|---------------------|------------|-----|----------|--------|---------|------|------|-----------|--------|------------|------------|-------|
| Name                | Ticker     | Rec | 3 Apr 24 | Price  | (US\$m) | Hist | Curr | Fwd 1Y    | Fwd 2Y | Equity (%) | Assets (%) | (x)   |
| CapLand Ascott      | CLAS SP    | BUY | 0.94     | 1.45   | 2,625   | 7.0  | 6.0  | 6.5       | 6.6    | 70.0       | 37.9       | 0.81  |
| Far East HTrust     | FEHT SP    | BUY | 0.63     | 0.82   | 934     | 6.5  | 6.5  | 6.2       | 6.1    | 39.6       | 31.3       | 0.68  |
| Frasers Centrepoint | FCT SP     | BUY | 2.16     | 2.73   | 2,888   | 5.6  | 5.4  | 5.6       | 5.6    | 48.6       | 37.2       | 0.93  |
| Lendlease REIT      | LREIT SP   | BUY | 0.57     | 0.93   | 1,003   | 8.2  | 7.8  | 8.3       | 8.2    | 85.4       | 40.5       | 0.74  |
| Frasers L&C Trust   | FLT SP     | BUY | 1.05     | 1.52   | 2,913   | 6.7  | 6.3  | 6.4       | 6.4    | 46.5       | 30.7       | 0.90  |
| Keppel DC REIT      | KDCREIT SP | BUY | 1.70     | 2.10   | 2,166   | 5.5  | 5.3  | 5.5       | 5.5    | 64.0       | 37.4       | 1.27  |

Source: Bloomberg, UOB Kay Hian



Thursday, 04 April 2024

• Hospitality REITs. Visitor arrivals in Singapore grew 50% yoy to 1.44m in Feb 24, boosted by the mutual visa-free travel arrangement between Singapore and China that took effect starting Feb 24. The outlook is positive due to an active event calendar and strong line-up of megastars performing at the National Stadium. Singapore Tourism Board forecast visitor arrivals to hit 15-16m in 2024, representing growth of 10-18%.

## CapitaLand Ascott Trust (CLAS SP/BUY/Target: S\$1.45)

Portfolio RevPAU increased 4% yoy to S\$161 in 4Q23, 3% above pre-pandemic levels. There
is more upside for recovery as average portfolio occupancy was stable at 77% in 4Q23 and
remains below pre-pandemic levels of 84%. Management has medium-term plans to raise
asset allocation of longer-stay assets, such as student accommodation and rental housing, to
25-30% of portfolio valuation (Dec 23: 17%).

#### Far East Hospitality Trust (FEHT SP/BUY/Target: S\$0.82)

- FEHT is a pure play on the hospitality sector in Singapore. Five hotels (51% of portfolio valuation) are near private hospitals popular among medical tourists. RevPAR for hotels increased 19.9% yoy to S\$140 in 2H23. FEHT intends to diversify into gateway cities in developed markets, supported by its low aggregate leverage of 31.3% as of Dec 23. FEHT could distribute the incentive fee of S\$18m from the divestment of Central Square to unitholders to cushion the negative impact from higher interest rates.
- Retail REITs. According to CBRE, leasing demand was strong in 4Q23 driven by F&B operators, fashion brands and proliferation of pop-up stores. Rents for Orchard and suburban areas increased 5.1% and 3.1% yoy respectively in 4Q23. Downtown malls benefit from back-to-office momentum and the recovery of visitor arrivals. Tourists accounted for 22.3% of retail sales excluding motor vehicles pre-pandemic (2019).

### Frasers Centrepoint Trust (FCT SP/BUY/Target: S\$2.73)

• FCT focuses on defensive and dominant suburban malls. Essential services account for 45% of total NLA and contribute 53% of gross rental income. Occupancy cost improved 0.6ppt to 15.6% in FY23, providing headroom for rental growth. FCT has completed the acquisition of an additional 24.5% stake in Nex in Mar 24, which will start contributing in 3QFY24. NEX could be enhanced by decanting existing car park space for conversion into 60,000sf of commercial space. FCT was included in the STI with effect from 18 Mar 24.

#### Lendlease Global Commercial REIT (LREIT SP/BUY/Target: S\$0.93)

- LREIT achieved strong positive rental reversion of 15.7% (313@Somerset: >20%, Jem: 10%) in 2QFY24. Committed occupancy for its two retail properties in Singapore remains high at 99.6%. LREIT has received supplementary rent, estimated at S\$13m and equivalent to 0.55 S cents per unit, from Sky Italia for Building 3. Euro-denominated debts accounted for a sizeable 28% of LREIT's total borrowings.
- Exposure to Euro-denominated borrowings. UOB Global Economics & Markets Research forecast EUR Refinancing Rate declining 100bp to 3.5% by end-24. FLT and KDCREIT could benefit from lower cost of debt gradually over time.

# Frasers Logistics & Logistics Trust (FLT SP/BUY/Target: S\$1.52)

• FLT rides on growth of logistics rents at 19% for Australia (50.3% of AUM) and 9% for Germany (23.4% of AUM). It could grow via acquisitions, tapping on its sizeable sponsor pipeline (Australia: S\$2,028m, Germany and Netherlands: S\$771m), supported by its low aggregate leverage of 30.7%. Euro-denominated debts accounted for a sizeable 49% of FLT's total borrowings. FLT would benefit from lower Euribor rates when it refinances its euro-denominated borrowings of S\$529m that mature in June and August.

### Keppel DC REIT (KDCREIT SP/BUY/Target: \$\$2.10)

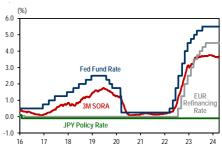
KDCREIT's colocation leases have short WALE of 1.9 years and could be repriced higher
more rapidly to reflect the increased demand generated by Al applications. It has access to a
pipeline of data centres under development and managed by Keppel Group's private data
centre funds and Keppel T&T worth more than S\$2b. These include colocation data centre
SGP 7 at Genting Lane in Singapore, which is Al-enabled. Euro-denominated debts
accounted for a sizeable 39% of KDCREIT's total borrowings.

#### S-REIT DISTRIBUTION YIELD



Source: Federal Reserve

#### **POLICY INTEREST RATES**



Source: Bloomberg

#### SINGAPORE GOVERNMENT BOND YIELDS



Source: Bloomberg

## US PCE INFLATION VS CORE PCE INFLATION



Source: Bloomberg



Thursday, 04 April 2024

# **SECTOR CATALYSTS**

- Hospitality, retail and office REITs benefitting from the reopening of the economy and easing of COVID-19 restrictions in Singapore and around the region.
- Limited new supply for logistics and retail segments in Singapore.

## **ASSUMPTION CHANGES**

• We maintain our existing DPU forecasts.

#### **RISKS**

• Escalation of the Russia-Ukraine war and Israel-Hamas war.

## PEER COMPARISON - S-REITS

|                        |            |      |      | Price    | Target | Mkt Cap |      | Yield (%) |        |        | Debt to    | Debt to    | P/NAV |
|------------------------|------------|------|------|----------|--------|---------|------|-----------|--------|--------|------------|------------|-------|
| Name                   | Ticker     | Rec  | Curr | 3 Apr 24 | Price  | (US\$m) | Hist | Curr      | Fwd 1Y | Fwd 2Y | Equity (%) | Assets (%) | (x)   |
| <u>HEALTHCARE</u>      |            |      |      | •        |        |         |      |           |        |        |            |            |       |
| First REIT             | FIRT SP    | NR   | S\$  | 0.255    | n.a.   | 393     | 9.7  | 9.8       | 10.6   | 11.0   | 73.2       | 38.4       | 0.84  |
| PLife REIT             | PREIT SP   | BUY  | S\$  | 3.48     | 5.07   | 1,557   | 4.2  | 4.1       | 4.2    | 5.1    | 58.4       | 35.4       | 1.49  |
| HOSPITALITY            |            |      |      |          |        |         |      |           |        |        |            |            |       |
| CapLand Ascott         | CLAS SP    | BUY  | S\$  | 0.94     | 1.45   | 2,625   | 7.0  | 6.0       | 6.5    | 6.6    | 70.0       | 37.9       | 0.81  |
| CDL HTrust             | CDREIT SP  | BUY  | S\$  | 0.985    | 1.48   | 909     | 5.8  | 6.5       | 6.6    | 6.6    | 61.6       | 36.7       | 0.66  |
| Far East HTrust        | FEHT SP    | BUY  | S\$  | 0.63     | 0.82   | 934     | 6.5  | 6.5       | 6.2    | 6.1    | 39.6       | 31.3       | 0.68  |
| Frasers HTrust         | FHT SP     | NR   | S\$  | 0.46     | n.a.   | 655     | 5.3  | 5.9       | 6.1    | 7.2    | 54.9       | 34.5       | 0.69  |
| INDUSTRIAL             |            |      |      |          |        |         |      |           |        |        |            |            |       |
| AIMS APAC REIT         | AAREIT SP  | NR   | S\$  | 1.31     | n.a.   | 785     | 7.6  | 7.4       | 7.5    | 7.6    | 63.0       | 32.2       | 0.97  |
| CapLand Ascendas       | CLAR SP    | BUY  | S\$  | 2.73     | 3.62   | 8,871   | 5.6  | 5.6       | 5.8    | 5.9    | 67.8       | 37.9       | 1.21  |
| Digi Core REIT USD     | DCREIT SP  | BUY  | US\$ | 0.60     | 0.79   | 785     | 6.2  | 5.1       | 5.5    | 5.5    | 70.7       | 33.5       | 0.87  |
| ESR-LOGOS REIT         | EREIT SP   | NR   | S\$  | 0.30     | n.a.   | 1,706   | 8.5  | 8.7       | 9.0    | 9.0    | 63.6       | 35.7       | 0.94  |
| Keppel DC REIT         | KDCREIT SP | BUY  | S\$  | 1.70     | 2.10   | 2,166   | 5.5  | 5.3       | 5.5    | 5.5    | 64.0       | 37.4       | 1.27  |
| Mapletree Ind Trust    | MINT SP    | BUY  | S\$  | 2.30     | 2.98   | 4,821   | 5.9  | 5.7       | 6.0    | 6.2    | 59.7       | 38.6       | 1.24  |
| Mapletree Log Trust    | MLT SP     | BUY  | S\$  | 1.47     | 1.87   | 5,429   | 6.1  | 6.1       | 5.6    | 5.6    | 76.6       | 38.8       | 1.05  |
| OFFICE                 |            |      |      |          |        |         |      |           |        |        |            |            |       |
| Keppel REIT            | KREIT SP   | BUY  | S\$  | 0.88     | 1.26   | 2,477   | 6.6  | 7.2       | 7.0    | 7.0    | 73.2       | 38.9       | 0.67  |
| RETAIL                 |            |      |      |          |        |         |      |           |        |        |            |            |       |
| Frasers Centrepoint    | FCT SP     | BUY  | S\$  | 2.16     | 2.73   | 2,888   | 5.6  | 5.4       | 5.6    | 5.6    | 48.6       | 37.2       | 0.93  |
| Lendlease REIT         | LREIT SP   | BUY  | S\$  | 0.57     | 0.93   | 1,003   | 8.2  | 7.8       | 8.3    | 8.2    | 85.4       | 40.5       | 0.74  |
| Sasseur REIT           | SASSR SP   | BUY  | S\$  | 0.685    | 1.01   | 631     | 9.1  | 9.4       | 9.7    | 10.1   | 43.4       | 25.3       | 0.84  |
| PARAGON REIT           | PGNREIT SP | NR   | S\$  | 0.84     | n.a.   | 1,766   | 6.0  | 5.5       | 5.2    | 5.5    | 49.3       | 30.0       | 0.92  |
| Starhill Global        | SGREIT SP  | NR   | S\$  | 0.48     | n.a.   | 803     | 7.9  | 8.1       | 8.3    | 8.3    | 64.2       | 36.8       | 0.66  |
| DIVERSIFIED            |            |      |      |          |        |         |      |           |        |        |            |            |       |
| CapLand China Trust    | CLCT SP    | NR   | S\$  | 0.745    | n.a.   | 939     | 9.0  | 9.1       | 9.4    | 9.7    | 95.9       | 42.4       | 0.62  |
| CapLand Int Comm Trust | CICT SP    | BUY  | S\$  | 1.97     | 2.34   | 9,808   | 5.5  | 5.4       | 5.5    | 5.6    | 66.9       | 38.9       | 0.92  |
| Frasers L&C Trust      | FLT SP     | BUY  | S\$  | 1.05     | 1.52   | 2,913   | 6.7  | 6.3       | 6.4    | 6.4    | 46.5       | 30.7       | 0.90  |
| Mapletree Pan Asia     | MPACT SP   | BUY  | S\$  | 1.32     | 1.86   | 5,128   | 7.3  | 6.7       | 6.6    | 6.7    | 75.2       | 40.8       | 0.76  |
| OUE Comm REIT          | OUECT SP   | NR   | S\$  | 0.28     | n.a.   | 1,138   | 7.5  | 7.5       | 7.9    | n.a.   | 70.1       | 38.2       | 0.46  |
| Suntec REIT            | SUN SP     | HOLD | S\$  | 1.13     | 1.28   | 2,432   | 6.3  | 5.9       | 6.1    | 6.1    | 70.0       | 42.3       | 0.54  |
| INTERNATIONAL (US/EUF  | ROPE)      |      |      |          |        |         |      |           |        |        |            |            |       |
| Cromwell REIT EUR      | CERT SP    | NR   | €    | 1.42     | n.a.   | 860     | 11.1 | 10.4      | 10.6   | 10.8   | 80.1       | 40.3       | 0.67  |
| Elite Comm REIT GBP    | ELITE SP   | NR   | £    | 0.25     | n.a.   | 185     | 13.7 | 14.0      | 15.2   | n.a.   | 93.3       | 43.7       | 0.58  |
| IREIT Global           | IREIT SP   | NR   | S\$  | 0.35     | n.a.   | 348     | 7.8  | 8.7       | 8.3    | 8.3    | 68.5       | 37.7       | 0.59  |
| KepPacOak REIT USD     | KORE SP    | BUY  | US\$ | 0.156    | 0.35   | 163     | 16.0 | 0.0       | 0.0    | 27.5   | 83.2       | 43.2       | 0.23  |
| Manulife REIT USD      | MUST SP    | BUY  | US\$ | 0.076    | 0.155  | 135     | 0.0  | 0.0       | 0.0    | 36.7   | 151.2      | 58.3       | 0.23  |
| Prime US REIT USD      | PRIME SP   | BUY  | US\$ | 0.134    | 0.45   | 175     | 20.2 | 17.7      | 36.5   | 37.1   | 97.9       | 48.4       | 0.22  |
| Utd Hampshire REIT USD | UHU SP     | BUY  | US\$ | 0.44     | 0.68   | 257     | 10.9 | 10.3      | 11.0   | 11.1   | 75.1       | 41.7       | 0.59  |

Source: Bloomberg, UOB Kay Hian



Thursday, 04 April 2024

#### Disclosures/Disclaimers

This report is prepared by UOB Kay Hian Private Limited ("UOBKH"), which is a holder of a capital markets services licence and an exempt financial adviser in Singapore.

This report is provided for information only and is not an offer or a solicitation to deal in securities or to enter into any legal relations, nor an advice or a recommendation with respect to such securities.

This report is prepared for general circulation. It does not have regard to the specific investment objectives, financial situation and the particular needs of any recipient hereof. Advice should be sought from a financial adviser regarding the suitability of the investment product, taking into account the specific investment objectives, financial situation or particular needs of any person in receipt of the recommendation, before the person makes a commitment to purchase the investment product.

This report is confidential. This report may not be published, circulated, reproduced or distributed in whole or in part by any recipient of this report to any other person without the prior written consent of UOBKH. This report is not directed to or intended for distribution to or use by any person or any entity who is a citizen or resident of or located in any locality, state, country or any other jurisdiction as UOBKH may determine in its absolute discretion, where the distribution, publication, availability or use of this report would be contrary to applicable law or would subject UOBKH and its connected persons (as defined in the Financial Advisers Act, Chapter 110 of Singapore) to any registration, licensing or other requirements within such jurisdiction.

The information or views in the report ("Information") has been obtained or derived from sources believed by UOBKH to be reliable. However, UOBKH makes no representation as to the accuracy or completeness of such sources or the Information and UOBKH accepts no liability whatsoever for any loss or damage arising from the use of or reliance on the Information. UOBKH and its connected persons may have issued other reports expressing views different from the Information and all views expressed in all reports of UOBKH and its connected persons are subject to change without notice. UOBKH reserves the right to act upon or use the Information at any time, including before its publication herein.

Except as otherwise indicated below, (1) UOBKH, its connected persons and its officers, employees and representatives may, to the extent permitted by law, transact with, perform or provide broking, underwriting, corporate finance-related or other services for or solicit business from, the subject corporation(s) referred to in this report; (2) UOBKH, its connected persons and its officers, employees and representatives may also, to the extent permitted by law, transact with, perform or provide broking or other services for or solicit business from, other persons in respect of dealings in the securities referred to in this report or other investments related thereto; (3) the officers, employees and representatives of UOBKH may also serve on the board of directors or in trustee positions with the subject corporation(s) referred to in this report. (All of the foregoing is hereafter referred to as the "Subject Business"); and (4) UOBKH may otherwise have an interest (including a proprietary interest) in the subject corporation(s) referred to in this report.

As of the date of this report, no analyst responsible for any of the content in this report has any proprietary position or material interest in the securities of the corporation(s) which are referred to in the content they respectively author or are otherwise responsible for.

#### IMPORTANT DISCLOSURES FOR U.S. PERSONS

This research report was prepared by UOBKH, a company authorized, as noted above, to engage in securities activities in Singapore. UOBKH is not a registered broker-dealer in the United States and, therefore, is not subject to U.S. rules regarding the preparation of research reports and the independence of research analysts. This research report is provided for distribution by UOBKH (whether directly or through its US registered broker dealer affiliate named below) to "major U.S. institutional investors" in reliance on the exemption from registration provided by Rule 15a-6 of the U.S. Securities Exchange Act of 1934, as amended (the "Exchange Act"). All US persons that receive this document by way of distribution from or which they regard as being from UOBKH by their acceptance thereof represent and agree that they are a major institutional investor and understand the risks involved in executing transactions in securities.

Any U.S. recipient of this research report wishing to effect any transaction to buy or sell securities or related financial instruments based on the information provided in this research report should do so only through UOB Kay Hian (U.S.) Inc ("UOBKHUS"), a registered broker-dealer in the United States. Under no circumstances should any recipient of this research report effect any transaction to buy or sell securities or related financial instruments through UOBKH.

UOBKHUS accepts responsibility for the contents of this research report, subject to the terms set out below, to the extent that it is delivered to and intended to be received by a U.S. person other than a major U.S. institutional investor.

The analyst whose name appears in this research report is not registered or qualified as a research analyst with the Financial Industry Regulatory Authority ("FINRA") and may not be an associated person of UOBKHUS and, therefore, may not be subject to applicable restrictions under FINRA Rules on communications with a subject company, public appearances and trading securities held by a research analyst account.



Thursday, 04 April 2024

#### **Analyst Certification/Regulation AC**

Each research analyst of UOBKH who produced this report hereby certifies that (1) the views expressed in this report accurately reflect his/her personal views about all of the subject corporation(s) and securities in this report; (2) the report was produced independently by him/her; (3) he/she does not carry out, whether for himself/herself or on behalf of UOBKH or any other person, any of the Subject Business involving any of the subject corporation(s) or securities referred to in this report; and (4) he/she has not received and will not receive any compensation that is directly or indirectly related or linked to the recommendations or views expressed in this report or to any sales, trading, dealing or corporate finance advisory services or transaction in respect of the securities in this report. However, the compensation received by each such research analyst is based upon various factors, including UOBKH's total revenues, a portion of which are generated from UOBKH's business of dealing in securities.

Reports are distributed in the respective countries by the respective entities and are subject to the additional restrictions listed in the following table.

| ollowing table. |   |
|-----------------|---|
| General         | This report is not intended for distribution, publication to or use by any person or entity who is a citizen or resident of or located in any country or jurisdiction where the distribution, publication or use of this report would be contrary to applicable law or regulation.  |
| Hong Kong       | This report is distributed in Hong Kong by UOB Kay Hian (Hong Kong) Limited ("UOBKHHK"), which is regulated by the Securities and Futures Commission of Hong Kong. Neither the analyst(s) preparing this report nor his associate, has trading and financial interest and relevant relationship specified under Para. 16.4 of Code of Conduct in the listed corporation covered in this report. UOBKHHK does not have financial interests and business relationship specified under Para. 16.5 of Code of Conduct with the listed corporation covered in this report. Where the report is distributed in Hong Kong and contains research analyses or reports from a foreign research house, please note:  (i) recipients of the analyses or reports are to contact UOBKHHK (and not the relevant foreign research house) in Hong Kong in respect of any matters arising from, or in connection with, the analysis or report; and  (ii) to the extent that the analyses or reports are delivered to and intended to be received by any person in Hong Kong who is not a professional investor, or institutional investor, UOBKHHK accepts legal responsibility for the contents of the analyses or reports only to the extent required by law. |
| Indonesia       | This report is distributed in Indonesia by PT UOB Kay Hian Sekuritas, which is regulated by Financial Services Authority of Indonesia ("OJK"). Where the report is distributed in Indonesia and contains research analyses or reports from a foreign research house, please note recipients of the analyses or reports are to contact PT UOBKH (and not the relevant foreign research house) in Indonesia in respect of any matters arising from, or in connection with, the analysis or report.  |
| Malaysia        | Where the report is distributed in Malaysia and contains research analyses or reports from a foreign research house, the recipients of the analyses or reports are to contact UOBKHM (and not the relevant foreign research house) in Malaysia, at +603-21471988, in respect of any matters arising from, or in connection with, the analysis or report as UOBKHM is the registered person under CMSA to distribute any research analyses in Malaysia.  |
| Singapore       | This report is distributed in Singapore by UOB Kay Hian Private Limited ("UOBKH"), which is a holder of a capital markets services licence and an exempt financial adviser regulated by the Monetary Authority of Singapore. Where the report is distributed in Singapore and contains research analyses or reports from a foreign research house, please note: (i) recipients of the analyses or reports are to contact UOBKH (and not the relevant foreign research house) in Singapore in respect of any matters arising from, or in connection with, the analysis or report; and (ii) to the extent that the analyses or reports are delivered to and intended to be received by any person in Singapore who is not an accredited investor, expert investor or institutional investor, UOBKH accepts legal responsibility for the contents of the analyses or reports only to the extent required by law.   |
| Thailand        | This report is distributed in Thailand by UOB Kay Hian Securities (Thailand) Public Company Limited, which is regulated by the Securities and Exchange Commission of Thailand.  |
| United          | This report is being distributed in the UK by UOB Kay Hian (U.K.) Limited, which is an authorised person in the meaning   |
| Kingdom         | of the Financial Services and Markets Act and is regulated by The Financial Conduct Authority. Research distributed in the UK is intended only for institutional clients.   |
| United          | This report cannot be distributed into the U.S. or to any U.S. person or entity except in compliance with applicable U.S.   |
| States of       | laws and regulations. It is being distributed in the U.S. by UOB Kay Hian (US) Inc, which accepts responsibility for its  |
| America         | contents. Any U.S. person or entity receiving this report and wishing to effect transactions in any securities referred to in   |
| ('U.S.')        | the report should contact UOB Kay Hian (US) Inc. directly.  |

Copyright 2024, UOB Kay Hian Pte Ltd. All rights reserved.

http://research.uobkayhian.com

RCB Regn. No. 197000447W