# Regional Morning Notes

Thursday, 13 March 2025

### **COMPANY UPDATE**

# Elite UK REIT (ELITE SP)

Pivot Towards Growth After Strengthening Balance Sheet

ELITE intends to pivot towards growth in 2025 after successfully deleveraging with aggregate leverage lowered by 6.6ppt yoy to 43.4%. The impending divestment of Peel Park site would further reduce gearing and could lead to a potential special dividend. Management intends to redevelop Lindsay House at Dundee, Scotland and Newport Road in Cardiff, Wales into PBSA. ELITE is a recession-resistant counter-cyclical yield play. Maintain BUY. Target price: £0.35.

### WHAT'S NEW

- Elite UK REIT (ELITE) remains disciplined and focused on executing its strategy to relet, recycle and reposition its assets:
  - a) Reletting at higher rents. ELITE has generated positive rental reversions of 30% for Dallas Court at Salford and 5% for Theatre Buildings at Billingham. It has also extended the lease for Dallas Court by 10 years till Jun 34.
  - b) **Asset recycling through divestments.** ELITE divested Sidlaw House at Dundee, Hilden House at Warrington and St Paul's House at Chippenham for £6.2m in 2024, representing an average 15.1% premium to valuation. It has also recently completed the divestment of Crown Buildings at Caerphilly for £710,000 in early-Mar 25, representing an 18% premium above the valuation of £600,000.
  - c) Repositioning Peel Park site for redevelopment as data centre. ELITE submitted a planning application to develop a state-of-the-art data centre campus on the 15.7ha Peel Park site at Blackpool in Oct 24. It secured power supply of 120MVA from an electricity provider in Feb 25 for a hyperscale and Al-enabled data centre. The site is near an offshore windfarm, and will be operational in 2028. It is near a transatlantic submarine cable landing station linked to Europe and North America. The Peel Park site was valued at £32.8m as of Dec 24. Management intends to monetise the site after receiving planning approvals in 1H25. Proceeds from the divestment could be utilised for AEIs at Lindsay House at Dundee and Newport Road in Cardiff. Management would also consider a potential special dividend to reward unitholders.
- Portfolio occupancy increased 160bp yoy to 93.9% as of Dec 24 and is expected to further improve to 95.6% after completing the divestments of Hilden House at Warrington and St Paul's House at Chippenham. Portfolio WALE was 3.3 years.
- ELITE has generated annual savings in borrowing costs of £2m through: a) completed refinancing with a 3.25-year term and revolving facilities of £215m in Jul 24; and and b) reduction in debt by £37m in 2024 through divestments, dilapidation settlements and equity fund raising. It collected dilapidation settlements of £2.5m in 2024 (2023: £6.9m). Borrowing costs improved 30bp to 4.9% in 2024.

### **KEY FINANCIALS**

2023	2024	2025F	2026F	2027F
38	36	38	38	38
31	29	31	30	30
31	29	31	30	30
18	14	18	17	17
18	14	18	17	17
3.6	2.4	3.0	2.9	2.9
3.1	2.9	3.0	3.0	2.9
8.2	12.7	10.1	10.2	10.3
0.7	0.7	0.7	0.7	0.7
10.2	9.6	10.0	9.9	9.8
46.6	37.8	46.7	46.3	45.9
96.3	73.3	69.9	71.3	72.7
2.5	2.2	2.9	2.9	2.9
7.7	6.2	7.3	7.2	7.1
-	-	2.9	3.0	3.0
-	-	1.04	0.99	0.98
	38 31 31 18 18 3.6 3.1 8.2 0.7 10.2 46.6 96.3 2.5	38 36 31 29 31 29 18 14 18 14 3.6 2.4 3.1 2.9 8.2 12.7 0.7 0.7 10.2 9.6 46.6 37.8 96.3 73.3 2.5 2.2	38 36 38 31 29 31 31 29 31 18 14 18 18 14 18 3.6 2.4 3.0 3.1 2.9 3.0 8.2 12.7 10.1 0.7 0.7 0.7 10.2 9.6 10.0 46.6 37.8 46.7 96.3 73.3 69.9 2.5 2.2 2.9 7.7 6.2 7.3 - 2.9	38     36     38     38       31     29     31     30       31     29     31     30       18     14     18     17       18     14     18     17       3.6     2.4     3.0     2.9       3.1     2.9     3.0     3.0       8.2     12.7     10.1     10.2       0.7     0.7     0.7     0.7       10.2     9.6     10.0     9.9       46.6     37.8     46.7     46.3       96.3     73.3     69.9     71.3       2.5     2.2     2.9     2.9       7.7     6.2     7.3     7.2       -     2.9     3.0

Source: Elite UK REIT, Bloomberg, UOB Kay Hian

# BUY

# (Maintained)

Share Price	£0.30
Target Price	£0.35
Jpside	+16.7%
Previous TP	£0.38)

### **COMPANY DESCRIPTION**

ELITE is the first UK-focused S-REIT listed on SGX. It invests in social infrastructure and living assets in the UK.

#### STOCK DATA

GICS sector	Real Estate
Bloomberg ticker:	ELITE SP
Shares issued (m):	587.1
Market cap (£m):	176.1
Market cap (US\$m):	136.1
3-mth avg daily t'over (US\$m):	0.1

### Price Performance (%)

52-week h	igh/low		£0.32/£0.22				
1mth	3mth	6mth	1yr	YTD			
0.0	1.7	7.1	27.7	1.7			
Major Sh	areholder	S		%			
PartnerRe l	Ltd			22.6%			
Sunway RE	Capital			11.2%			
Ho Lee Gro	oup			7.6%			
FY25 NAV/	Share (£)			0.41			
FY25 Net D	ebt/ Share (£	.)		0.29			

# PRICE CHART



Source: Bloomberg

ANALYST(S)

Jonathan Koh, CFA, MSc Econ

+65 6590 6620

jonathankoh@uobkayhian.com



#### Morning Notes Regional

• Strengthened balance sheet. On a same-store basis, portfolio valuation increased 1.2% yoy to £416.2m as of Dec 24. The valuation for Peel Park, Blackpool rose £8.6m or 36% yoy to £32.8m. Aggregate leverage improved 6.6ppt yoy and 2.1ppt qoq to 43.4% as of Dec 24. Management intends to lower aggregate leverage to below 40% over time. There are no refinancing requirements until 2027.

### 2H24 RESULTS

Year to 31 Dec (£m)	2H24	yoy % chg	Remarks
Gross Revenue	18.9	-1.7	Affected by non-income generating vacant assets.
Net Property Income (NPI)	18.6	-15.5	Sizeable dilapidation income of £5.1m in 2H23.
Distributable Income	9.3	+6.5	Finance costs declined by 6% yoy in 2H24.
DPU (S cents)	1.47	+5.8	Tax benefits from sustainability enhancement works.

Source: ELITE, UOB Kay Hian

#### STOCK IMPACT

- Broader mandate encompassing social infrastructure and PBSA. ELITE has expanded its investment strategy to a wider range of asset classes within the UK. It continues to focus on social infrastructure assets, such as Jobcentres, government infrastructure and workspaces. It plans to diversify into the living sector, including purpose-built student accommodation (PBSA) and build-to-rent residential housing. The S-REIT was aptly renamed as Elite UK REIT since Apr 24 to set a clear focus on the expanded mandate within the geographical boundary of the UK.
- Expansion into PBSA. ELITE intends to redevelop Lindsay House at Dundee, Scotland and Newport Road in Cardiff. Wales into PBSA. Lindsay House is near Dundee University and could be converted into a 120-bed PBSA. Newport Road is near Cardiff University and could be redeveloped into a 298-bed PBSA. ELITE intends to submit application for planning approval for redevelopment of Lindsay House in 2Q25. Sponsor Sunway RE Capital owns five PBSA assets in four cities, namely Bristol, Manchester, Sheffield and Southampton, which form an acquisition pipeline for PBSA.
- DWP plays an important role to get Brits back to work. The UK government has published a "Get Britain Working" white paper with the aim of raising the employment rate to 80% from 75% as of Oct 24. Department for Work and Pensions' (DWP) total operational funding has increased 6.3% to £10.8b. The DWP will be hiring 3,000 additional staff to counter fraud and error, which is expected to increase the physical utilisation of Jobcentres. It will reform health and disability benefits to ensure people who can work remain in work or start employment.
- Early lease renewal with DWP. ELITE has commenced dialogue with tenants to extend and diversify leases expiring in 2028. Management is optimistic that one quarter of the leases expiring in 2028 would be renewed in 2025.

# **EARNINGS REVISION/RISK**

- Higher payout ratio. Given that financial risks subsided, management increased payout ratio to 95% in 2H24 compared with 90% in 1H24.
- We trimmed our DPU forecast by 2% to 3.0 pence for 2025 and 2026. We have assumed payout ratio at 95% for 2025 and 2026 (previous: 100%).

### VALUATION/RECOMMENDATION

• Maintain BUY. Our target price of £0.35 is based on DDM (COE: 9.25% (previous: 9.0%), terminal growth: 1.0%).

### SHARE PRICE CATALYST

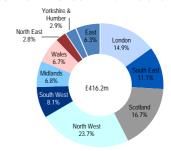
- ELITE is a recession-resistant counter-cyclical yield play that could weather uncertainties created by intensifying trade conflict and the Russia-Ukraine war.
- · Accretive acquisitions of government offices and PBSA in the UK.

### **KEY OPERATING METRICS**

		4Q23	1Q24	2Q24	3Q24	4Q24	yoy	qoq
DPU	pence	0.6	0.67	0.73	0.73	0.74	23.3%	1.4%
Occupancy	%	92.3%	92.3%	92.3%	93.9%	93.9%	1.6ppt	0ppt
Aggregate Leverage	%	50.0%	46.3%	43.4%	45.5%	43.4%	-6.6ppt	-2.1ppt
Average Cost of Debt	%	5.2%	5.2%	5.2%	5.0%	4.9%	-0.3ppt	-0.1ppt
Weighted Average Lease Expiry (WALE)	year	4.2	4.0	3.8	3.5	3.3	-0.9yrs	-0.2yrs
% Borrowing In Fixed Rates	%	63%	64%	63%	83%	86%	23.0%	3.0%
Source: ELITE, UOB Kay Hian								

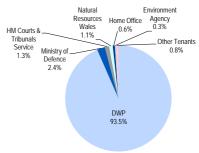
Thursday, 13 March 2025

# **VALUATION BY GEOGRAPHIC REGIONS**



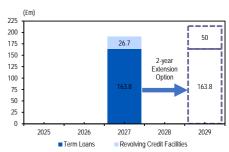
Source: ELITE

# **GROSS RENTAL INCOME BY TENANTS**



Source: ELITE

#### **DEBT MATURITY PROFILE**



Source: ELITE

### PROPOSED DATA CENTRE CAMPUS LOCATED BESIDE EXISTING DWP BUILDINGS



Source: ELITE



Regional

DDOCIT & LOCC					DALANCE CUEET				
PROFIT & LOSS Year to 31 Dec (£m)	2024	2025F	2026F	2027F	BALANCE SHEET  Year to 31 Dec (£m)	2024	2025F	2026F	2027F
Net turnover	36.5	37.8	37.7	37.7	Fixed assets	412.8	415.2	418.2	421.2
EBITDA	29.5	30.6	30.4	30.4	Other LT assets	1.6	1.6	1.6	1.6
Deprec. & amort.	0.0	0.0	0.0	0.0	Cash/ST investment	6.6	8.3	8.1	8.9
EBIT	29.5	30.6	30.4	30.4	Other current assets	19.3	12.8	12.8	12.8
Total other non-operating income	0.0	0.0	0.0	0.0	Total assets	440.3	438.0	440.8	444.6
Associate contributions	0.0	0.0	0.0	0.0	ST debt	0.0	0.0	0.0	0.0
Net interest income/(expense)	(13.1)	(10.5)	(10.4)	(10.6)	Other current liabilities	14.6	16.1	16.1	16.1
Pre-tax profit	16.3	20.1	20.0	19.8	LT debt	183.3	178.0	181.0	185.0
Tax	(2.6)	(2.5)	(2.5)	(2.5)	Other LT liabilities	1.2	1.2	1.2	1.2
Minorities	0.0	0.0	0.0	0.0	Shareholders' equity	241.2	242.7	242.5	242.3
Perpetual Securities	0.0	0.0	0.0	0.0	Minority interest	0.0	0.0	0.0	0.0
Net profit	13.8	17.6	17.5	17.3	Total liabilities & equity	440.3	438.0	440.8	444.6
Net profit (adj.)	13.8	17.6	17.5	17.3	rotal habilities a equity	440.5	430.0	440.0	111.0
Trot profit (day.)	10.0	17.0	17.0	17.0					
CASH FLOW					KEY METRICS				
Year to 31 Dec (£m)	2024	2025F	2026F	2027F	Year to 31 Dec (£m)	2024	2025F	2026F	2027F
Operating	26.4	32.8	27.9	27.9	Profitability				
Pre-tax profit	23.1	21.8	20.0	19.8	EBITDA margin	80.8	81.1	80.6	80.7
Tax	(1.6)	(2.5)	(2.5)	(2.5)	Pre-tax margin	44.8	53.3	53.0	52.5
Deprec. & amort.	0.0	0.0	0.0	0.0	Net margin	37.8	46.7	46.3	45.9
Associates	0.0	0.0	0.0	0.0	ROA	3.1	4.0	4.0	3.9
Working capital changes	(5.3)	3.3	0.0	0.0	ROE	6.2	7.3	7.2	7.1
Non-cash items	(0.6)	1.9	2.1	2.0					
Other operating cashflows	10.8	8.3	8.3	8.6	Growth				
Investing	(2.4)	2.6	(3.0)	(3.0)	Turnover	(3.1)	3.5	(0.2)	0.0
Capex (growth)	0.0	0.0	0.0	0.0	EBITDA	(3.9)	3.9	(0.8)	0.1
Capex (maintenance)	(3.7)	(3.0)	(3.0)	(3.0)	Pre-tax profit	(10.8)	23.2	(0.9)	(0.9)
Proceeds from sale of assets	1.2	5.6	0.0	0.0	Net profit	(21.3)	27.9	(1.0)	(1.0)
Others	0.0	0.0	0.0	0.0	Net profit (adj.)	(21.3)	27.9	(1.0)	(1.0)
Financing	(32.9)	(33.7)	(25.1)	(24.1)	EPU	(35.1)	25.7	(1.0)	(1.0)
Distribution to unitholders	(14.0)	(17.8)	(17.7)	(17.5)					
Issue of shares	27.5	0.0	0.0	0.0	Leverage				
Proceeds from borrowings	(37.8)	(5.3)	3.0	4.0	Debt to total capital	43.2	42.3	42.7	43.3
Loan repayment	0.0	0.0	0.0	0.0	Debt to equity	76.0	73.4	74.6	76.4
Others/interest paid	(8.5)	(10.5)	(10.4)	(10.6)	Net debt/(cash) to equity	73.3	69.9	71.3	72.7
Net cash inflow (outflow)	(9.0)	1.7	(0.2)	0.8	Interest cover (x)	2.2	2.9	2.9	2.9
Beginning cash & cash equivalent	20.8	6.6	8.3	8.1					
Changes due to forex impact	(5.2)	0.0	0.0	0.0					
Ending cash & cash equivalent	6.6	8.3	8.1	8.9					

Thursday, 13 March 2025

Morning Notes



# Regional Morning Notes

Thursday, 13 March 2025

Disclosures/Disclaimers

This report is prepared by UOB Kay Hian Private Limited ("UOBKH"), which is a holder of a capital markets services licence and an exempt financial adviser in Singapore.

This report is provided for information only and is not an offer or a solicitation to deal in securities or to enter into any legal relations, nor an advice or a recommendation with respect to such securities.

This report is prepared for general circulation. It does not have regard to the specific investment objectives, financial situation and the particular needs of any recipient hereof. Advice should be sought from a financial adviser regarding the suitability of the investment product, taking into account the specific investment objectives, financial situation or particular needs of any person in receipt of the recommendation, before the person makes a commitment to purchase the investment product.

This report is confidential. This report may not be published, circulated, reproduced or distributed in whole or in part by any recipient of this report to any other person without the prior written consent of UOBKH. This report is not directed to or intended for distribution to or use by any person or any entity who is a citizen or resident of or located in any locality, state, country or any other jurisdiction as UOBKH may determine in its absolute discretion, where the distribution, publication, availability or use of this report would be contrary to applicable law or would subject UOBKH and its connected persons (as defined in the Financial Advisers Act, Chapter 110 of Singapore) to any registration, licensing or other requirements within such jurisdiction.

The information or views in the report ("Information") has been obtained or derived from sources believed by UOBKH to be reliable. However, UOBKH makes no representation as to the accuracy or completeness of such sources or the Information and UOBKH accepts no liability whatsoever for any loss or damage arising from the use of or reliance on the Information. UOBKH and its connected persons may have issued other reports expressing views different from the Information and all views expressed in all reports of UOBKH and its connected persons are subject to change without notice. UOBKH reserves the right to act upon or use the Information at any time, including before its publication herein.

Except as otherwise indicated below, (1) UOBKH, its connected persons and its officers, employees and representatives may, to the extent permitted by law, transact with, perform or provide broking, underwriting, corporate finance-related or other services for or solicit business from, the subject corporation(s) referred to in this report; (2) UOBKH, its connected persons and its officers, employees and representatives may also, to the extent permitted by law, transact with, perform or provide broking or other services for or solicit business from, other persons in respect of dealings in the securities referred to in this report or other investments related thereto; (3) the officers, employees and representatives of UOBKH may also serve on the board of directors or in trustee positions with the subject corporation(s) referred to in this report. (All of the foregoing is hereafter referred to as the "Subject Business"); and (4) UOBKH may otherwise have an interest (including a proprietary interest) in the subject corporation(s) referred to in this report.

As of the date of this report, no analyst responsible for any of the content in this report has any proprietary position or material interest in the securities of the corporation(s) which are referred to in the content they respectively author or are otherwise responsible for.

# **IMPORTANT DISCLOSURES FOR U.S. PERSONS**

This research report was prepared by UOBKH, a company authorized, as noted above, to engage in securities activities in Singapore. UOBKH is not a registered broker-dealer in the United States and, therefore, is not subject to U.S. rules regarding the preparation of research reports and the independence of research analysts. This research report is provided for distribution by UOBKH (whether directly or through its US registered broker dealer affiliate named below) to "major U.S. institutional investors" in reliance on the exemption from registration provided by Rule 15a-6 of the U.S. Securities Exchange Act of 1934, as amended (the "Exchange Act"). All US persons that receive this document by way of distribution from or which they regard as being from UOBKH by their acceptance thereof represent and agree that they are a major institutional investor and understand the risks involved in executing transactions in securities.

Any U.S. recipient of this research report wishing to effect any transaction to buy or sell securities or related financial instruments based on the information provided in this research report should do so only through UOB Kay Hian (U.S.) Inc ("UOBKHUS"), a registered broker-dealer in the United States. Under no circumstances should any recipient of this research report effect any transaction to buy or sell securities or related financial instruments through UOBKH.

UOBKHUS accepts responsibility for the contents of this research report, subject to the terms set out below, to the extent that it is delivered to and intended to be received by a U.S. person other than a major U.S. institutional investor.

The analyst whose name appears in this research report is not registered or qualified as a research analyst with the Financial Industry Regulatory Authority ("FINRA") and may not be an associated person of UOBKHUS and, therefore, may not be subject to applicable restrictions under FINRA Rules on communications with a subject company, public appearances and trading securities held by a research analyst account.



# Regional Morning Notes

Thursday, 13 March 2025

### **Analyst Certification/Regulation AC**

Each research analyst of UOBKH who produced this report hereby certifies that (1) the views expressed in this report accurately reflect his/her personal views about all of the subject corporation(s) and securities in this report; (2) the report was produced independently by him/her; (3) he/she does not carry out, whether for himself/herself or on behalf of UOBKH or any other person, any of the Subject Business involving any of the subject corporation(s) or securities referred to in this report; and (4) he/she has not received and will not receive any compensation that is directly or indirectly related or linked to the recommendations or views expressed in this report or to any sales, trading, dealing or corporate finance advisory services or transaction in respect of the securities in this report. However, the compensation received by each such research analyst is based upon various factors, including UOBKH's total revenues, a portion of which are generated from UOBKH's business of dealing in securities.

Reports are distributed in the respective countries or jurisdictions by the respective entities and are subject to the additional restrictions listed in the following table.

General	This report is not intended for distribution, publication to or use by any person or entity who is a citizen or resident of or located in any country or jurisdiction where the distribution, publication or use of this report would be contrary to applicable law or regulation.
Hong Kong	This report is distributed in Hong Kong by UOB Kay Hian (Hong Kong) Limited ("UOBKHHK"), which is regulated by the Securities and Futures Commission of Hong Kong. Neither the analyst(s) preparing this report nor his associate, has trading and financial interest and relevant relationship specified under Para. 16.4 of Code of Conduct in the listed corporation covered in this report. UOBKHHK does not have financial interests and business relationship specified under Para. 16.5 of Code of Conduct with the listed corporation covered in this report. Where the report is distributed in Hong Kong and contains research analyses or reports from a foreign research house, please note:  (i) recipients of the analyses or reports are to contact UOBKHHK (and not the relevant foreign research house) in Hong Kong in respect of any matters arising from, or in connection with, the analysis or report; and  (ii) to the extent that the analyses or reports are delivered to and intended to be received by any person in Hong Kong who is not a professional investor, or institutional investor, UOBKHHK accepts legal responsibility for the contents of the analyses or reports only to the extent required by law.
Indonesia	This report is distributed in Indonesia by PT UOB Kay Hian Sekuritas, which is regulated by Financial Services Authority of Indonesia ("OJK"). Where the report is distributed in Indonesia and contains research analyses or reports from a foreign research house, please note recipients of the analyses or reports are to contact PT UOBKH (and not the relevant foreign research house) in Indonesia in respect of any matters arising from, or in connection with, the analysis or report.
Malaysia	Where the report is distributed in Malaysia and contains research analyses or reports from a foreign research house, the recipients of the analyses or reports are to contact UOBKHM (and not the relevant foreign research house) in Malaysia, at +603-21471988, in respect of any matters arising from, or in connection with, the analysis or report as UOBKHM is the registered person under CMSA to distribute any research analyses in Malaysia.
Singapore	This report is distributed in Singapore by UOB Kay Hian Private Limited ("UOBKH"), which is a holder of a capital markets services licence and an exempt financial adviser regulated by the Monetary Authority of Singapore. Where the report is distributed in Singapore and contains research analyses or reports from a foreign research house, please note: (i) recipients of the analyses or reports are to contact UOBKH (and not the relevant foreign research house) in Singapore in respect of any matters arising from, or in connection with, the analysis or report; and (ii) to the extent that the analyses or reports are delivered to and intended to be received by any person in Singapore who is not an accredited investor, expert investor or institutional investor, UOBKH accepts legal responsibility for the contents of the analyses or reports only to the extent required by law.
Thailand	This report is distributed in Thailand by UOB Kay Hian Securities (Thailand) Public Company Limited, which is regulated by the Securities and Exchange Commission of Thailand.
United	This report is being distributed in the UK by UOB Kay Hian (U.K.) Limited, which is an authorised person in the meaning
Kingdom	of the Financial Services and Markets Act and is regulated by The Financial Conduct Authority. Research distributed in the UK is intended only for institutional clients.
United	This report cannot be distributed into the U.S. or to any U.S. person or entity except in compliance with applicable U.S.
States of	laws and regulations. It is being distributed in the U.S. by UOB Kay Hian (US) Inc, which accepts responsibility for its
America	contents. Any U.S. person or entity receiving this report and wishing to effect transactions in any securities referred to in
('U.S.')	the report should contact UOB Kay Hian (US) Inc. directly.

Copyright 2025, UOB Kay Hian Pte Ltd. All rights reserved.

http://research.uobkayhian.com

RCB Regn. No. 197000447W